

DONGFENG TRACTOR

Illustrated Parts Catalogue

DFM 254s DFM

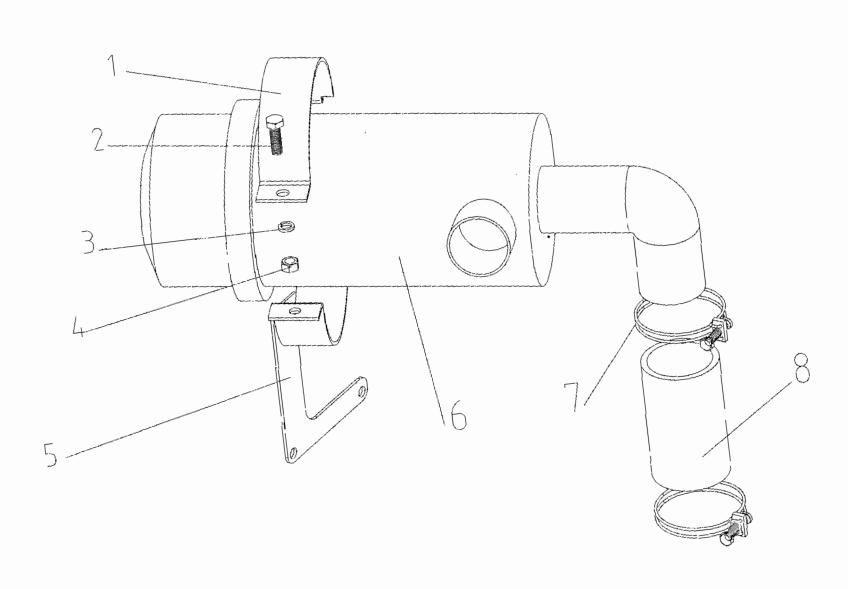
DFM 304s

CONTENT

1.	室滤器总成 Air Filter	1
2.	散热器总成 Radiator	-3
3.	排气管总成 Exhaust Pipe	5
4.	油门操纵机构总成 Throttle Control Mechanism	7
5.	离合器总成 Clutch	10
6.	机架总成 Frame	14
7.	前驱动桥总成(中) Front Driving(Middle)	16
8.	差速器总成(304.31.014A)Differential (304.31.014A)	19
9.	前驱动桥总成(254D.31.022部件)Front Drive Axle (254D.31.022 Assembly)	21
10.	前驱动桥总成(左边减速) Front Drive Axle (Left Side-Slowdown)	23
11.	前驱动桥总成(右边减速) Front Drive Axle (Right Side-Slowdown)	27
12.	传动输总成 Transmission Shaft	3
13.	万向节总成(254D.36.011)Universal joint	33
14.	变速箱总成 Gearbox (A)	35
15.	变速精总成 Gearbox (B)	39
16.	同步器总成 Synchronizer	43
17.	行星机构总成 Planet Mechanism	45
18.	后桥总成 Rear Axle (A)	47
19.	后桥总成 Rear Axle (B)	40
20.	差速锁总成 Differential Lock	52
21.	最终传动总成 Fianl Tranmission	54
22.	液压转向系统总成 Full Hydraulic Power Steering Gear	56
23.	动力输出总成 PTO	60
24.	分动箱总成 Transfer Case	64
25.	盘式制动器总成 Disk Brake	68
26	制力器操纵机构总成 Brake Control Mechanism	70

27.	座椅总成 Seat	73
28.	遮阳棚总成 Sunshade	75
29.	折叠式安全架总成 Folding Safety Frame	77
30.	机罩仪表总成 Hood and Panel	79
31.	电气系统总成 Electrical System	82
32.	f.具箱总成 Toolbox	85
33.	燃油箱总成 Fuel Tank	87
34.	地板描泥板总成 Foot Rest And Mud Shields	89
35.	液压分配器总成 Hydraulic Oil Distrobutor	92
36.	摆式牵引杆总成 Swing Drawbar Frame	95
37.	提升器总成 Hydraulic Power Lift	97
38.	悬挂装置总成 Suspension Mechanism	101
39.	油泵、滤油器、油管总成 Oil Pump, Filter, Pipe and Fittings	104
40.	前配電总成 Frant Balance Weight	107
41.	前轮总成(工业胎) Front Wheel (Industrial Tyre)	109
42.	前驱动轮总成 Front Drive Wheel	111
43.	驱动轮总成 Drive Wheel	113
44.	后轮总成(工业胎) Rear Wheel (Industrial Tyre)	115

.



空滤器总成 Air Filter (Dry Type)

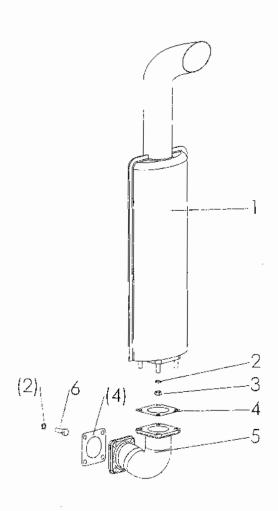
序号 Ser. No.	代号 Part No. & standard code	名称及规格	Name & Specifications	数量 Quantity	备注 Remarks
I	200.00.101	空滤器架活动板	Clamping piece, bracket		
2	GB5783-86	螺栓 M8×25	Hex. head bolt M8×25	1	
3	GB93-87	垫圈 8	Spring lock washer 8	.]	
4	GB6170-86	螺母M8	Paper gasket		
5	254G2.10.011	空滤器架焊合件	Air filter bracket	l	
6	200. 00. 013-1	380空滤器	Air filter	. 1	
7	200.00.014	卡箍	Clip	2	
8	250D.10.102	进气管	Air rubber pipe]	
A					

散热器总成 Radiator 8 14 15 18 -

散热器总成 Radiator

序号 Ser. N	o. 代号 Part No. & standard code		Name & Specifications	数量 Quantity 备注 Rema	rks
1	200.13.304-1	上输水胶管	Upper water hose	i	
2	JB8870-1999	吹箍(35-51)	Clip (35-51)	4	
3	254G2.13.013	水箱总成	Radiator	1	
4		网罩	Net	1	
5	254G2.13.014	支架橫梁焊合件	Crosspiece	1 1	
6	GB97.1-85	 	Plain washer 8	6	
7	GB93-87	垫圈 8	Spring lock washer 8	6	
8	GB6170-86	螺母 M8	Hex. nut M8	4	
9	JB8870-1999	偨箍(10−16)	Clip (10-16)	2	
10	254G2.13.013	刷水箱	compensate tank	1	
11	GB5783-86	螺栓 M8×20	Hex. head bolt M8×20	6	
12	254G2.13.012	固定板焊合件	Bracket	ļ	
13	GB6170-86	據母 ₩6	Hex. nut M6	1	
14	GB93-87	垫圈 6	Spring lock washer 6	ı	
15	GB97.1-85	垫圈 6	Plain washer 6	1	
16	200.00.302-1	下输水胶管	Lower water hose	i i	
17	GB6170-86	螺母 MIO	Hex. nut M10	2	
18	GB93-87	垫圈 10	Spring lock washer 10	2	
19	GB97.1-85	垫階 10	Plain washer 10	2	
20	200.00.303	水箱支撑杆	securing rod, radiator	1	
21	GB5783-86	螺栓 M6×20	Hex. head bolt M6×20	ı	
	f'			-	

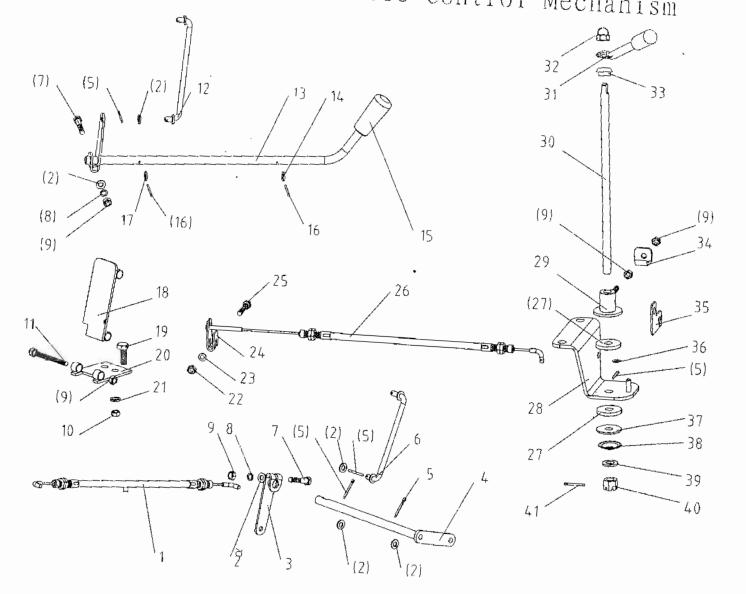
排气管总成 Exhaust Pipe



排气管总成 Exhaust pipe

[]4 E.I. /5 X +	AREA Develope R. C L. J. C I	71 4 12 10 144	······································	14. Let	
序号 Ser. No.			Name & Specifications	数量 Quantity	备注 Remarks
l	200.00.021A-1	排气管组合件	Exhaust pipe (Silencer)	1	
2	GB93-87	整圏 8	Spring lock washer 8	8	
3	GB6170-86	螺母 M8	Hex. nut M8	4	
4	300.22.101	排气管纸垫	Paper gasket	2	
5	200.00.201-B	排气支管	Exhaust bent pipe]	
6	GB5783-86	螺栓 M8×25	Hex. head bolt M8×25	4	
					L
				•	

油门操纵机构总成 Throttle Control Mechanism

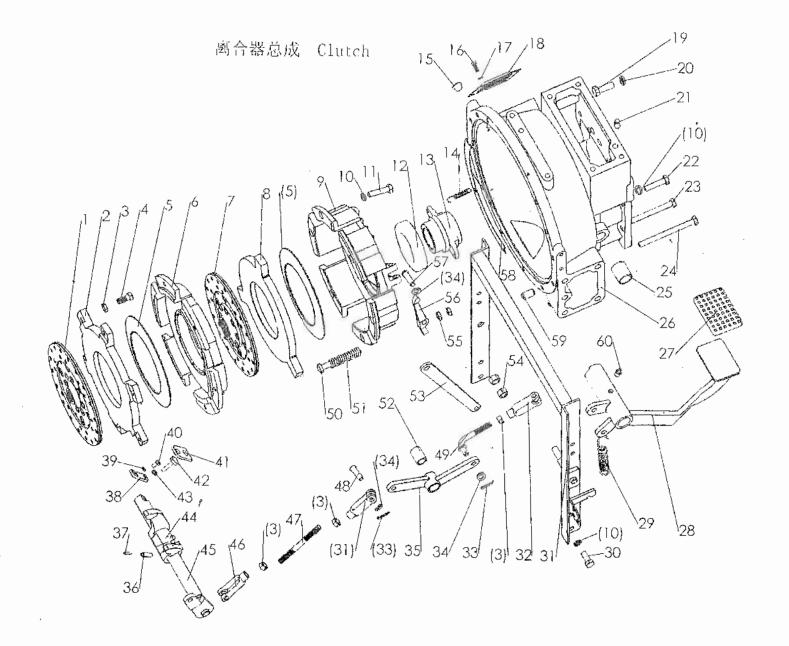


油门操纵机构总成 Throttle Control Mechanism

序号 Ser.No.	代号 Part No.& Standard Cord	名称及规格	Name & Specifications	数量 Quantity	备注 Remarks
)	254G2.20.012	油门拉线总成	Throttle Pull-rod	I.	
2	GB97.1-85	垫圈 6	Plain washer 6-140HV	10	
8	200.20.134	减压摇臂	Rocker arm	1	
4	254G2.20.028	踏板轴焊合件	Pedal axes weldment	1	
5	GB91-86	销2×16	Split pin 2×16	7	
ίή	200.20.012	踏板拉杆焊合件	Pull-rod	1	
7	GB5782-86	螺栓M6×30	Hex. head bolt M6×30	2	
×	GB93-87		Spring lock washer 6	2	
9	GB6170-86	螺母46	Hex. Nut M6	5	,
10	GB6170-86	螺母 M8	Hex. nut M8	1	
ι 1	GB5782-86	螺栓M6×65	Hex. Head bolt M6×65	1	
12	254G2.20.021	减压拉杆焊合件	Pull-rod	1	
13	254G2.20.111	减压手柄	Decompressor handle	1	
14	GB97.1-85	垫圈 10	Plain washer 10-140HV	4	
15	254G2.20.110	塑料把	Plastic handle	1	
],6)	GB91-86	销2. 5×20	Split pin 2.5×20	4	
17	GB97.1-85	控制10	Spring lock washer 10	2 '	
18	200.20.013	脚踏板焊合件	Pedal weldment	, 1	
19	GB5783-86	螺栓M8×30	Hex. head bolt M8x30	1	
30	200.20.023	铰链板焊合件	Gernel-board weldment\	1	
21	GB93-87	整	Spring lock washer 8	2	
22	GB97.1-85	垫圈 5	Plain washer 5-140HV	1	
23	GB93-87	垫圈8	Spring lock washer 8	2	
24	300.20A.110	夹头	Collet	1	
25	GB5783-86	螺栓M8×35	Hex. head bolt M8×35	1 .	
26	254G2.20.020	手加门拉线组合件	Pull-thread, hand throttle	1	*,

油门操纵机构总成 Throttle Control Mechanism

续表					
序号 Ser.No.	代号 Part No.& Standard Cord	名称及规格	Name & Specifications	数量 Quantity	条注 Remarks
27	300,20,111	摩擦片	Friction disc	2	
28	254G2.20.026	操纵杆支架焊合件	Braccket, joy stick	1 .	
29	254.G2.20.025	转套焊合件	Steering sleeve	1 1	
30	254G2.20.116	操纵杆	Joy stick	1	
31	300.20A.015	手摇杆总成	Hand lever	1	
32	GB923-88	螺栓M10	Hex. Head bolt M10	1	
33	300A.20.117	橡皮闌	Rubber band	1	
34	254G2.20.115	拉板	Pull plate	1	
35	254G2.20.117	間定板	Plate of fixed clip]	
36	GB97.1-85 1	垫閥 5	Plain washer 5-140HV	1	
37	300.20.101	大垫圈	Big washer	2	
38 1	300.20A.105	碟形弹簧	Disc spring	1	
39	GB95-85	基图10	Spring lock washer 10	1	
10	GB6181-86	螺母 M10	Hex. nut MT0	4	
11	GB91-86	销 2 5×28	Split pin 2.5×28	1	
		i i			
				,	



离合器总成 Clutch

阿 IT AE ON CHICK							
序号 Ser. No.	代号 Part No. & Standard Cord	名称及规格	Name & Specifications	数量 Quantity	备注 Remarks		
i	300.21.013-2	主离合器从动盘总成	Driven plate, main clutch	1			
2	280.21.102	主离合器压盘	Pressure plate, main clutch	ı			
3	GB6171-86	螺母 M10×I	Fine thread hex, nut M10×1	6			
4	GB5781-86	螺栓 M10×1×25	Hex. head bolt M10×1×25	3	l		
5	280.21.103-1	碟形弹簧	Disc spring	2			
6	280.21.104	离合器固定压盘	Fixed pressure plate, clutch	1			
7	300.21B.012-2	PTO 离合器从动盘总成	Driven plate, PTO clutch	į,			
8	280.21.105	副 离合器压盘	Pressure plate sub-clutch	1			
9	280.21.106	离合器盖	Clutch cover	1			
10	GB93-87	垫圈 10	Spring lock washer 10	26			
11	GB5783-86	螺栓 M10×45	Hex. head bolt M10×45	6			
12		分离轴承 688713	Release bearing 688713	I			
13	280.21.114	分离轴承座	Release bearing seat	1			
14	280.21.110	分离轴承回位弹簧	Return spring, release bearing	2			
15	300.37.180	螺孔封套	Protecting plug, screw hole	10			
16	GB65-85	螺钉 M6×16	Srew M6×16	i			
17	GB93-87	垫圈 6	Spring lock washer 6	1			
18	300.37.131-1	造板	Cover, inspetion opening	1			
19	GB5783-86	螺栓 M12×35	Hex. head bolt M12×35	12			
20	GB93-87	垫圈 12	Spring lock washer 12	12			
21	GB119-86	销 B10×22	Parallel pin B10×22	4			
22	GB5783-86	螺栓 M10×40	Hex. head bolt M10×40	6			
23	GB5782-86.	螺栓 M10×115	Hex. head bolt M10×115	2			
24	GB5782-86	螺栓 M10×125	Hex. head bolt M10×125	4			
25	280.21.116-1		Sleeve, clutch shaft	2			

离合器总成 Clutch

续表

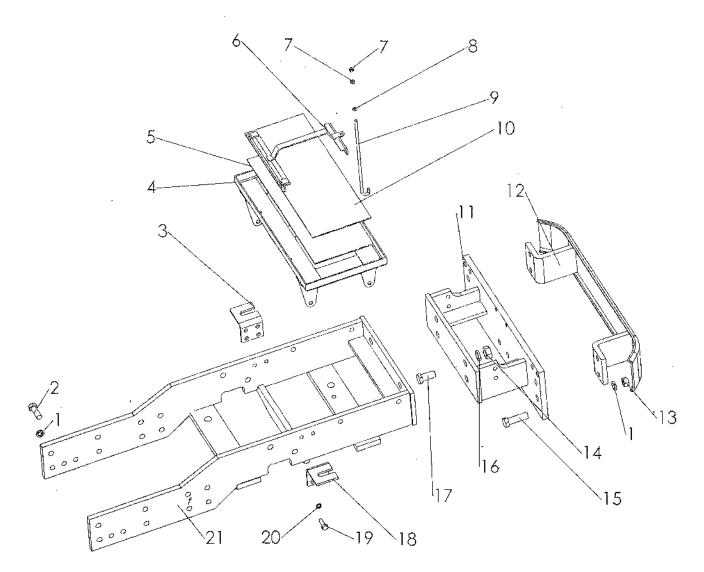
平号 Ser. No.	代号 Part No. & Standard Cord	名称及规格	Name & Specifications	数量 Quantity	备注 Remarks
26	254G2.21.101	离合器壳体	Clutch case	1	
27	254G2.21.102	踏板套	Pedal Cover	1	
28	280.21.015-1	脚踏杆焊合件	Clutch pedal	1	
29	300.21A.147-2	拉簧	Extension spring	1	
30	GB5783-86	螺栓 M10×25	Hex. head bolt M10×25	4	
31	254G2.21.016	支撑架焊合件	Support Frame	j	
32	300.21A.f48	拉杆叉头	Rod clevis	2	
33	GB91-86	销 3×25	Split pin 3×25	3	
34	GB97.1-85	垫圈 10	Plain washer 10	16	
35	254G2.21.018	据榜焊合件	Rocker	i	
36	GB879-86	销 8×40	Slotted spring pin 8×40	1	
37	GB879-86	销 5×40	Slotted spring pin 5×40	!	
38	300.21C.131	安全开关顶板	Board for safety switch	. 1	
39	GB93-87	垫圈 6	Spring lock washer 6	5	
40	GB5783-86	螺栓 M6×12	Hex. head bolt M6×12	1	
41	280.21.122	安全开关支架	Safety switch bracket]	
42	300.21C.133	调整螺栓。	Adjusting bolt	1	
43	GB6170-86	螺母 M6	Hex. nut M6]	
44	280.21.111	离合器拨叉	Release fork	1	
45	254G2.21.014	分离轴焊合件	Release shaft, clutch	1	
46	254G2.21.106	连接义	Rod clevis	2	
47	254G2.21.103	拉杆	Rod	1	
48	GB882-86	销轴 B10×30	Clevis pin with head B10×30	1	
49	254G2.21.015	短拉杆焊合件	Short rod	I	
50	280.21.108	凋整螺栓	Adjusting bolt	3	

离合器总成 Clutch

结表

序号 Ser. No. 代号 Part No. & Standard Cord 名称及规格 Name & Specifications 数量 Quantity 备注 Ref 51 280.21.107 分离杠杆回位弹簧 Return spring , release lever 3 52 254G2.40.128 梭形档换档杆衬套 Lining of Patrol 1 53 254G2.21.105 撑板 Support Board 1	narks
52 254G2.40.128 梭形档换档杆衬套 Lining of Patrol ! 53 254G2.21.105 撑板 Support Board !	
53 254G2.21.105 撑板 Support Board 1	
I to Paris and I to P	
54 GB6170-86 螺母 M12 Hex. nut M12 1	
55 GB6173-86 螺母 M10×1 Fine thread hex. nut M10×1 6	
56 280.21.113-1 分离杠杆 Release lever 3	
57 280.21.109-1 销轴 . Pin shaft 3	
58 300.21B.132 调整垫片 Adjusting shim 2	
59 300.37.154 圆柱销 Parallel pin 2	
60 GB1153-86 油杯 45° M6 Angle grease nipple 45° M6 I	

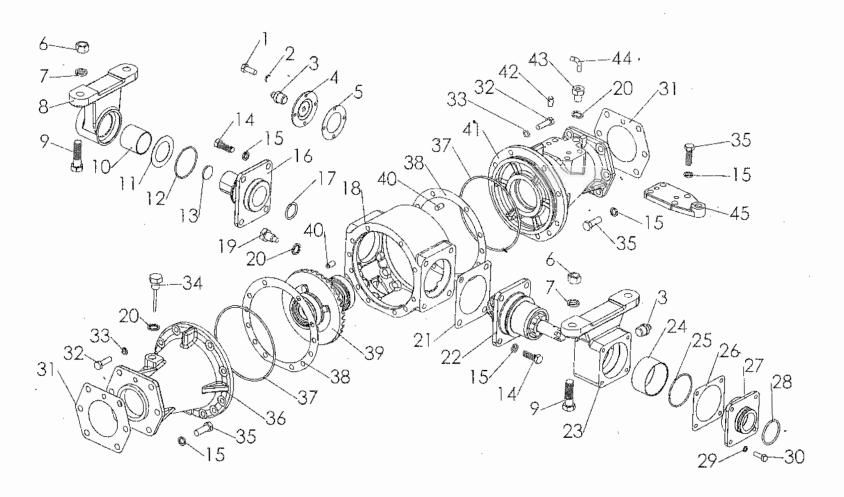
机架总成 Frame



机架总成 Frame

1 GB93-87 2 GB5783-86 3 254G2.30.117 4 254D.30.021 5 250.30.103 6 250.30.012 7 GB6170-86 8 GB97.1-85 9 250.30.102 10 250.30.122 11 254D.30A.01 12 254G2.30.017 13 GB6170-86 14 GB6170-86 15 GB5782-86 16 GB93-87 17 GB5783-86 18 254G2.30.111	号 Part No.& Standand Cord	名称及规格	Name & Specifications	数量 Quantity	备注 Remark
3 254G2.30.117 4 254D.30.021 5 250.30.103 6 250.30.012 7 GB6170-86 8 GB97.1-85 9 250.30.102 10 250.30.122 11 254D.30A.01 12 254G2.30.017 13 GB6170-86 14 GB6170-86 15 GB5782-86 16 GB93-87 17 GB5783-86	3-87	垫 图12	Spring Lock washer12	20	
4 254D.30.021 5 250.30.103 6 250.30.012 7 GB6170-86 8 GB97.1-85 9 250.30.102 10 250.30.122 11 254D.30A.01 12 254G2.30.01 13 GB6170-86 14 GB6170-86 15 GB5782-86 16 GB93-87 17 GB5783-86	783-86	螺栓M12×35	Hex.head bolt M12×35	16	
5 250.30.103 6 250.30.012 7 GB6170-86 8 GB97.1-85 9 250.30.102 10 250.30.122 11 254D.30A.01 12 254G2.30.01 13 GB6170-86 14 GB6179-86 15 GB5782-86 16 GB93-87 17 GB5783-86	32.30.117	左水箱支架	Left bracket of water tank	l	
6 250.30.012 7 GB6170-86 8 GB97.1-85 9 250.30.102 10 250.30.122 11 254D.30A.01 12 254G2.30.01 13 GB6170-86 14 GB6170-86 15 GB5782-86 16 GB93-87 17 GB5783-86	0.30.021	电瓶架焊合件	Battery braceket assy	1	
7 GB6170-86 8 GB97.1-85 9 250.30.102 10 250.30.122 11 254D.30A.01 12 254G2.30.01 13 GB6170-86 14 GB6170-86 15 GB5782-86 16 GB93-87 17 GB5783-86	30.103	蓄电池防护板	Battery defending plate	i	
8 GB97.1-85 9 250.30.102 10 250.30.122 11 254D.30A.01 12 254G2.30.01 13 GB6170-86 14 GB6179-86 15 GB5782-86 16 GB93-87 17 GB5783-86	30.012	蓄电池压板焊合件	Battery clamping plate assy	1	
9 250.30.102 10 250.30.122 11 254D.30A.01 12 254G2.30.01 13 GB6170-86 14 GB6170-86 15 GB5782-86 16 GB93-87 17 GB5783-86	170-86	螺母M6	Hex.nut M6	. 6	
10 250.30.122 11 254D.30A.01 12 254G2.30.01 13 GB6170-86 14 GB6179-86 15 GB5782-86 16 GB93-87 17 GB5783-86	7.1-85	垫 圈6	Plain washer6	3	
11 254D.30A.01 12 254G2.30.01 13 GB6170-86 14 GB6170-86 15 GB5782-86 16 GB93-87 17 GB5783-86	30.102	蓄电池螺杆	Battery clamping bolt	3	
12 254G2.30.01 13 GB6170-86 14 GB6170-86 15 GB5782-86 16 GB93-87 17 GB5783-86	30.122	蓄电池上防护板	Upper battery defending plate	1	
13 GB6170-86 14 GB6179-86 15 GB5782-86 16 GB93-87 17 GB5783-86	D.30A.012	配重架焊合件	Assistant weight support	Į.	
14 GB6170-86 15 GB5782-86 16 GB93-87 17 GB5783-86	32.30.013	保险杠焊合件	Frant bumper	1	
15 GB5782-86 16 GB93-87 17 GB5783-86	170-86	螺母M12	Hex.nut M12	4	
16 GB93-87 17 GB5783-86	170-86	螺母M16	Hex.nut M16	4	
17 GB5783-86	782-86	螺栓M12×45	Hex.head bolt M12×45	4	
	3-87	整 图16	Spring Lock washer16	4	
18 254G2.30.11	783-86	螺栓M16×45	Hex. head bolt M16×45	4	
	32.30.118	右水箱支架	Right bracket of water tank		
19 GB5783-86	783-86	螺栓M8×20	Hex.head bolt M8×20	8	
20 GB93-87	3-87	垫 閏8	Spring lock washer 8	8	
21 254G2.30.01	32.30.011	机架焊合件	Frame	1	

前驱动桥总成(中)Front Driving Axle (middle)



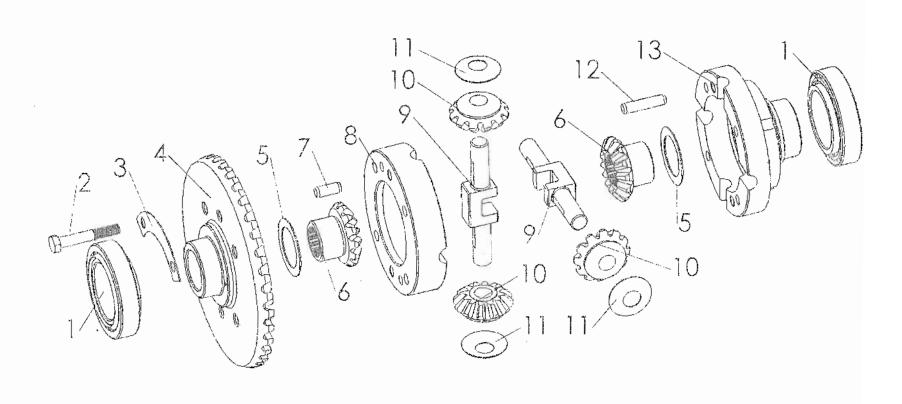
續表 前驱动桥总成(中)Front Drive Axle (middle)

鉄衣	频率 加强例外局放(中)Front Drive Axie (middle)								
序号 Ser. No.	代号 Part No. & Standard Cord	名称及规格	Name & Specifications	数量 Quantity	备注 Remarks				
24	304.31.221-1	后支座衬套	Rear pedestal bush	į.					
2.5	GB3452.1-82	O型階 69×2.65	O-ring seal 69×2.65	1					
26	304.31.126	后支座盖垫片	Gasket for end cover .						
27	254D.31.127	后支座盖	End cover of rear pedestal	j					
28	GB3452.1-82	O型圈 48.7×3.55	O-ring seal 48.7×3.55	. 1					
29	GB93-87	垫圈 8	Spring lock washer 8	4					
30	GB5783-86	螺栓 M8×25	Hex. Head bolt M8×25	4					
31	304.31.128-1	立轴套管垫片	Gasket for Upright shaft housing	2					
32	GB5783-86	螺栓 M10×35	Hex. head bolt M10×35	20					
33	GB93-87	垫圈10	Spring lock washer 10	20					
34	304.31.013-1	量油尺合件	Oil dipstick	1					
35	GB5783-86	螺栓 M12×35	Hex. head bolt M12×35	16					
36	254G2.31.105	左半轴穩管	Left half shaft housing	1					
37	GB3452.1-82	〇型圏 160×3.55	O-ring seal 160×3.55	2					
38	304.31.117-1	主传动壳体垫片	Shims for main drive case	2셈 two set	1组每种各2片 Two pcs for each size				
39	304.31.014A	差速器总成	Differential assembly	1	With four Planet gear				
40	GB119-86	销 A10×20	Straight pin A10×20	2					
41	254G2.31.108	右半轴套管	Right half shaft housing	ĺ					
42	GB119-86	销 A10×16	Straight pin A10×16	2					
43,	304.31.118-1	通气螺塞	Vent plug	1					
44	304.31.119	通气管	Vent pipe	l					
45	254D.31.234	转向油缸座 ,	Power steering ram bracket	İ					

前驱动桥总成(中)Front Drive Axle (middle)

序号 Ser. No.	代号 Part No. & Standard Cord	名称及规格	Name & Specifications	数量 Quantity	备注 Remarks
1	GB5783-86	螺栓 M6×12	Hex. head bolt M6×12	4	
2	GB93-87	整圈 6	Spring lock washer 6	4	
3	GB1152-89	油杯 M10×1	Grease cup M10×1	2	
4	304.31.019	前支座端盖组合件	End cover of front pedestal	1	
5	304.31.122	端盖垫片	End cover gasket	1	
6	GB6170-86	潔母 M16	Hex, nut M16	4	
7	GB93-87	垫圈 16	Spring lock washer 16	4	
8	254D.31.220	前支座	Front pedestal	1	
9	GB27-88	螺栓 M16×65	Hex. head bolt M16×65	4	
10	304.31.219-1	前支座衬套	Front pedestal bush	1	
11	304.31.123-1	前摆轴垫片	Shims for front swing axle	1组 one set	· 1组每种各1片 One pcs for each size
12	GB3452.1-82	O型圈 65×2.65	O-ring seal 65×2.65	1	
13	ZB T32003-88	碗形塞片 24	Casing cap	1	
14	GB5786-86	螺栓 M12×1.5×35	Hex. head bolt M12×1.5×35	8	
15	GB93-87	垫圈 12	Spring lock washer 12	24	
16	304.31.124-2	前摆轴	Front swing axle	1	
17	GB3452.1-82	O型圖 69×3.55	O-ring seal 69×3.55	1	
18	304.31.116-2	主传动壳体	Main drive case	-1	
19	200.38.024	放油螺塞总成	Oil drain plug	l	
20	12.37.149	组合密封垫圈	Combined seal washer	3	
21	304.31.125-1	轴承座垫片	Shims for bearing scat	1细 one set	1组每种各2片 Two pcs for each size
22	254D.31.022	主动锥齿轮总成	Bevel drive pinion assembly	1	
23	254D.31.222	后支座	Rear pedestal	1	

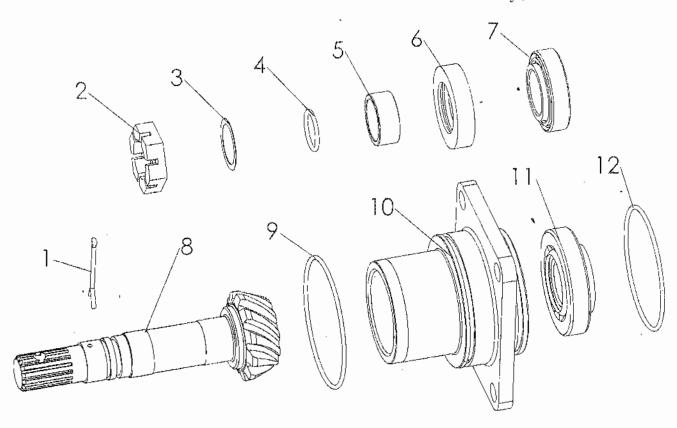
差速器总成(304.31.014A) Differential Assembly(304.31.014A)



前驱动桥总成(304.31.014A部件)Front Drive Axle (304.31.014A Assembly)

	114550101 150 150 COO4:01:01	TARRY A LOLLE	STITE TANK (DOTED KIOLE	71 7KOO CIII DIY	<i>!</i>
序号 Ser. No.	代号 Part No. & Standard Cord	名称及规格	Name & Specifications	数量 Quantity	备注 Remarks
1	GB297-84	轴承 2007109	Taper roller bearing 2007109	2	
2	GB5782-86	螺栓 M8×50	Hex. head bolt M8×50	4	
3	304.31.206	被动圆锥齿轮锁紧片	Lock washer for crown gear	2	
4	304.31.207	被动圆锥齿轮	Crown gear	Ī	
5	304.31.210A	半轴齿轮垫圈	Half shaft gear washer	2	-
6	304.31.211A	差速器半轴齿轮	Half shaft gear	2	
7	GB119-86.	销 A8×20	Straight piń A8×20	2	
8	304.31.235	左差速器壳体	Left differential housing	1	
9	304.31.208A	行星齿轮轴	Planet gear shaft	2	
10	304.31.205A	差速器行星齿轮	Planet gear	2	
11	304.31.209A	行星齿轮垫圈	Planet gear washer	2	
12	GB119-86	销 A8×35	Straight pin A8×35	2	
13	304.31.236	右差速器売体	Right differential housing	t	
					1
				ĺ	
		i		ŀ	İ
					ļ

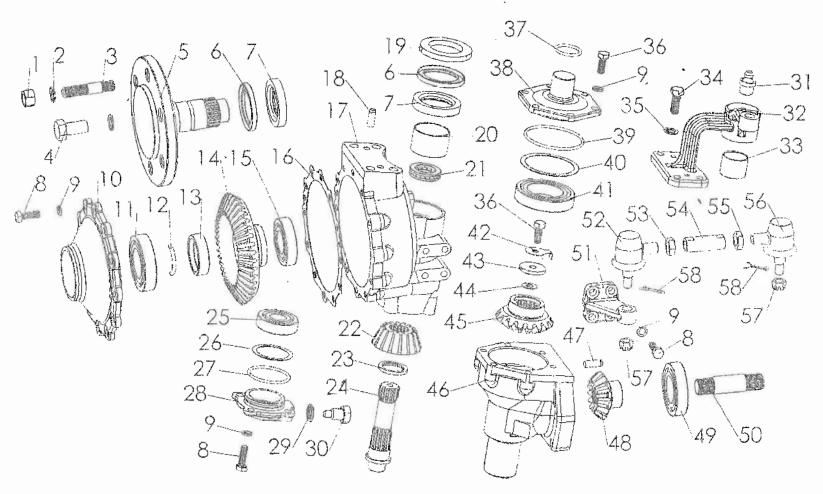
前驱动桥总成 (254D.31.022 部件) Front Drive Axle(254D.31.022 Assembly)



前驱动桥总成 (254D.31.022部件) Front Drive Axlc (254D.31.022 Assembly)

序号 Ser. No.		名称及规格	Name & Specifications	数量 Quantity	
l	GB91-86	销 3.2×50	Split pin 3.2×50	l	
2	304.31.223-1	槽形螺母	Castle nui	1	
3	304.31.224-1	调整垫片	Adjusting shims	!组 one set	1组每种各1片 one pes for each size
4	GB3452.1-82	〇形闌 23.6×2.65	O-ring seal 23.6×2.65	1	
5	304.31.225-1	主动锥齿轮油封座圈	Oil-seal seat	1	
6	HG4-692-67	油封 SD35×56×12	Oil-seal SD35×56×12	1	
7	GB297-84	轴承 2007106	Taper roller bearing 2007106	1	
8	254D.31.227	主动圆锥齿轮	Bevel drive pinion	1	
9	GB3452.1-82	O形樹 85×2.65	O-ring seal 85×2'.65	ļ	
10	304.31.226	主动锥齿轮轴承座	Bearing seat	1	
11	GB297-84	轴承 27306	Taper roller bearing 27306	l	
12	GB3452.1-82	O形樹 80×2.65	O-ring seal 80×2.65	Í	
					<u> </u>
		:	·		

前驱动桥总成(左边减速) Front Drive Axle(Left Side-Slowdown)



前驱动桥总成(左边减速)Front Drive Axle (Left Side-Slowdown)

序号 Ser. No.	代号 Part No. & Standard Cord	名称及规格	Name & Specifications	数量 Quantity	备注 Remarks
	GB6176-86	螺母 M18×1.5	Hex. nut M18×1.5	2	
2	GB93-87	垫圈 18	Spring lock washer 18	6 .	
3	304.31.179	螺柱	Stud	2	
4	GB5786-86	螺栓 M18×1.5×35	Hex. head bolt M18×1.5×35	4	
5	304.31.101-2	驱动轴	Drive shaft	1	
6	HG4-692-67	油封 W50×72×7	Oilseat W50×72×7	2	
7	HG4-692-67	油封 PD50×72×12	Oilseal PD50×72×12	, 2	
8	GB5783-86	螺栓 M10×30	Hex. head bolt M10×30	20	
9	GB93-87	垫圈 10	Spring lock washer 10	26	
0.1	304.31.104-3	驱动轴盖	Drive shaft cover	1	
11	GB276-89	轴承 209	Ball bearing 209	1 1	
12	304.31.102-2	驱动轴固定圈	Fixing ring of drive shaft	2	
13	304.31.103-2	驱动轴垫圈	Drive shaft sleeve	Į į	
14	304.31.132-2	未减速被动齿轮。	Crown gear of final drive	1	
15	GB276-89	轴承 207	Ball bearing 207	1	
16	304.31.105-1	驱动轴盖垫片	Gasket for drive shaft cover	i	
17	304.31.228-4	左边减速壳体	Left final drive housing	E	
18	GB119-86	销 A10×28	Straight pin A10×28	2	
19	304.30.130	毛毡圈	Felt washer	1	
20	304.31.217-1	边减速竞体衬套	Final drive housing bushing	1	
21	GB301-84	轴承 8106	Thrust ball bearing 8106	1 1	
22	304.31.131-2	末减速主动齿轮	Bevelpinion gear of final drive	[[
23	304.31.140	隔套	Spacer	l	
24	304.31.107-3	立轴	Upright shaft	1	

前驱动桥总成(左边减速)Front Drive Axle(Left Side-Slowdown)

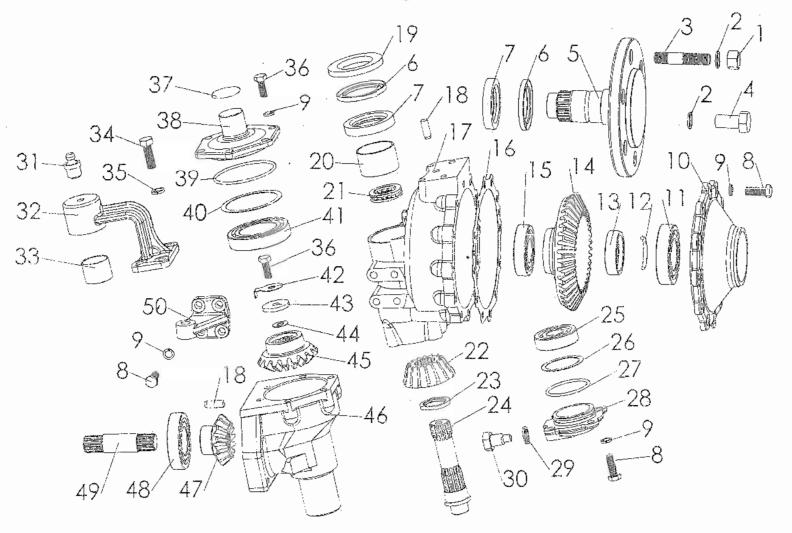
续表

序号 Ser. No.	代号 Part No. & Standard Cord	名称及规格	Name & Specifications	数單 Quantity	各汀 Remarks
25	GB276-89	轴承 305	Ball bearing 305	1	
26	304.31.139	末端传动调整垫片	Adjusting shims for final drive	- 1绲 one set	
27	GB3452.1-82	○形圏 56×2.65	O-ring seal 56×2.65		
28	304.31.137-2	下轴承盖	Lower bearing cover	Į į	
29	12.37.149	组合密封垫圈	Combined seal washer	1	
30	200.38.024	放油螺塞总成	Oil drain plug	1 .	
31	GB1152-89	油杯 M10×1	Grease cup M10×1	1	
32	254D.31.201	左转向臂	Left steering arm	1	
33	304.31.202-1	联接转向臂衬套	Steering arm bushing] [
34	GB5783-86	螺栓 M12×40	Hex. head bolt M12×35	4	
35	GB93-87	垫圈 12	Spring lock washer 12	4	
36	GB5783-86	螺栓 M10×25	Hex. head bolt M10×25	7	
3.7	GB3452.1-82	○型圈 34.5×2.65	O-ring seal 34.5×2.65	1	
3.8	304.31.111-3	上轴承盖	Upper bearing cover	1	
39	GB3452.1-82	O形图 85×2.65	O-ring seal 85×2.65	1	
40	304.31.133	中间传动调整垫片。	Adjusting shims for the first drive	比的 one set	
4. 1	GB276-89	轴承 111	Ball bearing 111	ŀ	
42	304.31.138	锁紧垫片	Lock washer	ì	
43	304.31.110-1	立轴挡圈	Blocking ring of upright shaft		
44	304.31.112-2	調整垫片	Adjusting shims	1創 one set	
45	304.31.113-1	中间传动被动齿轮	Driven bevel gear of the first drive	1 .	
46	254G2.31.103	立轴套管	Upright shaft housing	1	

线表 前驱动桥总成(左边减速)Front Drive Axle(Left Side-Slowdown)

序号 Ser. No.	代号 Part No. & Standard Cord	名称及规格	Name & Specifications	数量 Quantity	备注 Remarks
47	GB119-86	销 A10×20	Parallel pin A10×20	1	77,2
48	304.31.129-1	中间传动主动齿轮	Driving bevel gear of the first drive	1	
49	GB276-89	轴承 208	Ball bearing 208	1	
50	254G2.31.106	半轴	Half shaft	1	
51	254D.31.120	左梯形臂	Left steering trapezoid arm	1 '	
52	300.31.026	转向接头总成(左)	Linkage ball joint (Left)	1	
53	GB6173-86	螺母 M16×1.5-左	Hex. thin nut M16×1.5-Left	1	
54	254G2.31.110	横拉杆	Steering fie rod	1	
55	GB6173-86	螺母 M16×1.5	Hex. thin nut M16×1.5	1	
56	300.31.027	转向接头总成(右)	Linkage ball joint (Right)	1	
57	GB6181-86	螺母 M12	Hex. thin slotted nut M12	2	
58	GB91-86	销 3.2×22	Split pin 3.2×22	2	

前驱动桥总成(右边减速) Front Drive Axle (Right side-Slowdown)



前驱动桥总成(右边减速)Front Drive Axle(Right side-Slowdown)

おり Ser. No.	代号 Part No. & Standard Cord	名称及规格	Name & Specifications	数量 Quantity	条注 Remarks
į	GB6176-86	螺母 M18×1.5	Hex. nut M18×1.5	2	
2	GB93-87	垫徵 18 .	Spring lock washer 18	6	
3	304.31.179	螺柱	Stud	2	
4	GB5786-86	螺栓 M18×1.5×35	hex, head bolt M18×1.5×35	4	
5	304.31.101-2	驱动轴	Drive shaft	1	
6	HG4-692-67	油封 W50×72×7	Oil-scal W50×72×7	2	
7	HG4-692-67	油封 PD50×72×12	Oil-seal PD50×72×12	2	
8	GB5783-86	螺栓 M10×30	Hex. head bolt M10×30	20	
9	GB93-87	垫圈 10	Spring lock washer 10	26	
10	304.31.104-3	驱动轴盖	Drive shaft cover	. 1	
11	GB276-89	轴承 209	Ball bearing 209	1	
12	304.31.102-2	驱动轴固定圈	Fixing ring of drive shaft \	2	
13	304.31.103-2	驱动轴垫圈	Drive shaft sleeve	1	
14	304.31.132-2	未减速被动齿轮	Crown gear of final drive		
15	GB276-89	轴承 207	Ball bearing 207	1 .	
16	304.31.105-1	驱动轴盖垫片	Gasket for drive shaft cover	1	
17 .	304.31.216-4	右边减速壳体	Right final drive housing	1 .	
18	GB[19-86	帶 A10×28 .	Paralfel pin A10×28	2	
19	304.30.130	毛毡器	Felt washer	1	
20	304.31.217-1	边减速壳体衬套	Final drive housing bushing	1	
21	GB301-84	轴承 8106	Thrust ball bearing 8106	1	
22	304.31.131-2	末减速主动齿轮	Bevel pinion gear of final drive	1	
23	304.31.140	隔套	Spacer	1	
24	304.31.107-3	立細	Upright shaft	1	

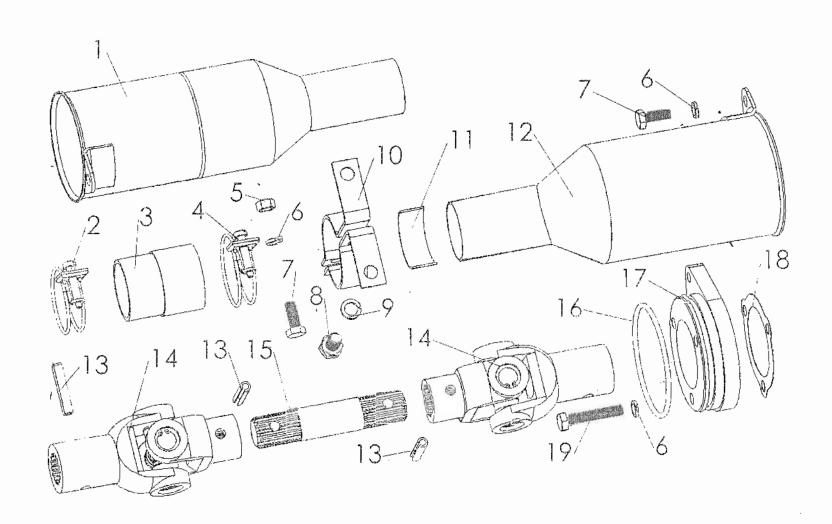
续表 前驱动桥总成(右边减速)Front Drive Axle (Right side-Slowdown)

序号 Ser. No.	代号 Part No. & Standard Cord	名称及规格	Name & Specifications	数量 Quantity	备注 Remarks
25	GB276-89	轴承 305	Ball bearing 305	1	
26	304.31.139	末端传动调整垫片	Adjusting shims for final drive	l细 one set	1组每种各2片 Two pcs for each size
27	GB3452.1-82	O形閥 56×2.65	O-ring seal 56×2.65	1	
28	304.31.137-2	下轴承盖	Lower bearing cover	, 1	
29	12.37.149	组合密封垫圈	Combined seal washer	I	
30	200.38.024	放油螺塞总成	Oil drain plug	i	
31	GB1152-89	油杯 M10×1	Grease cup M10×1	ļ	
32	304.31.215-2	右联接臂	Right linking arm	1	
33	304.31.202-1	联接转向彎衬套	Steering ann bushing	1	
34	GB5783-86	螺栓 M12×35	Hex. head bolt M12×35	4	
35	GB93-87	垫圈 [2	Spring lock washer 12	4	
36	GB5783-86	螺栓 M10×25	Hex. head bolt M10×25	7	
37	GB3452.1-82	○型器 34.5×2.65	O-ring seal 34.5×2.65	į	
38	304.31.111-3	上轴承盖	Upper bearing cover	1	
39	GB3452.1-82	○形图 85×2.65	O-ring seal 85×2.65	4	
40	304.31.133	中间传动调整垫片	Adjusting shims for the first drive	1省i one set	1组每种各2/; Two pes for each size
41	GB276-89	轴承 111	Ball bearing 111	ļ	•
42	304.31.138	锁紧垫片	Lock washer	l	
43	304.31.110-1	立無指覆	Blocking ring of upright shaft	ì	
44	304.31.112-2	調整垫片	Adjusting shims	1如 one set	1組制研各2片 Two pes for each size
45	304.31.113-1	中间传动被动齿轮	Driven bevel gear of the first drive	í	
46	254G2.31.103	立緒套管	Upright shaft housing	!	

续表 前驱动桥总成(右边减速)Front Drive Axlc (Right side-Slowdown)

	HARTANAN CATAGORIAN	Profit Dilve A	Aic (Might side-Sidwadwn)		
序号 Ser. No.	代号 Part No. & Standard Cord	名称及规格	Name & Specifications	数量 Quantity	备注 Remarks
47	304.31.129-1	中间传动主动齿轮	Driving bevel gear of the first drive]	
48	GB276-89	轴承 208	Ball bearing 208	1	
49 .	254G2.31.106	半轴	Half shaft	1	
50	254D.31.121	右梯形臂	Right steering trapezoid ann	1	
51	GB119-86	销 A10×20	Parallel pin A10×20	2	
				·	
					,
	<u> </u>				<u></u>

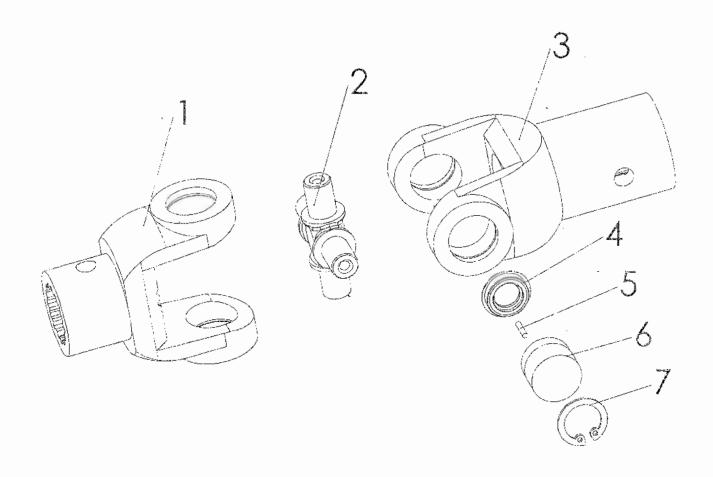
传动轴总成 Transmission shaft



传动轴总成 Transmission shaft

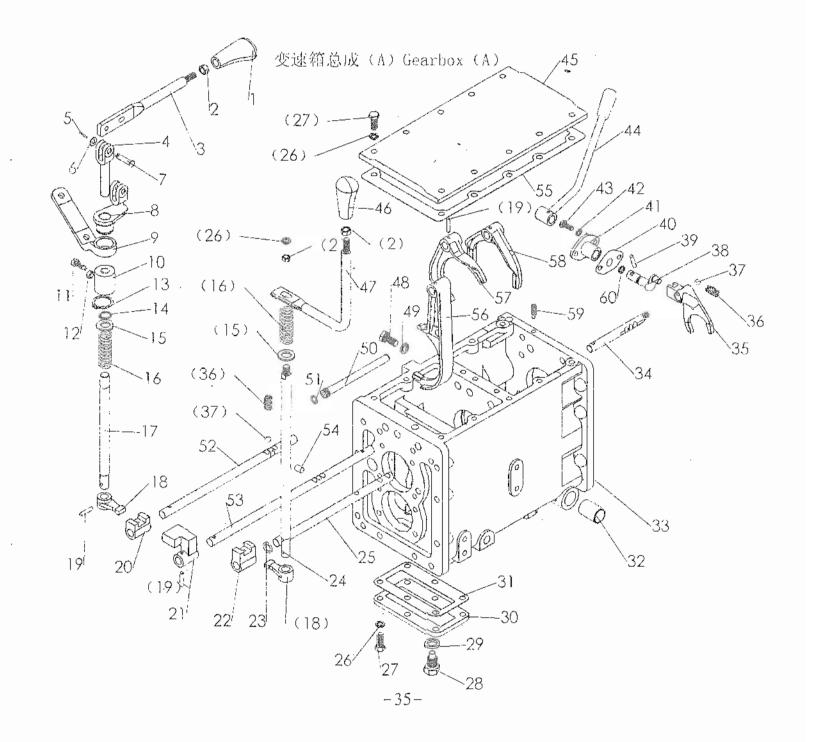
序号 Ser. No.	代号 Part No.&Standard Cord	名称及规格	Name & Specifications	数量 Quantity	备注 Remarks
ĺ	254G2.36.012	前套管焊合件	Front housing	1	
2	304.36.015	环箍 Φ 48总成	Ноор Ф48	1	
3	304.36.103	密封套	Seal sleeve	1	
4	304.36.014	环箍φ53总成	Ноор Ф53	l	
5	GB6170-86	螺母 M8	Hex. nut M8	2	
6	GB93-87	垫圈 8	Spring lock washer 8	6	
7	GB5783-86	螺栓 M8×20	Hex. head bolt M8×20	. 3	
8	GB5783-86	螺栓 M10×20	Hex. head bolt M10×20	2	
9	GB93-87	垫圈 10	Spring lock washer 10	2	
10	254G2.36.102	套管吊环	Housing fixing-ring	2	
11	304.36.114	橡胶板	Rubber pad	ŀ	
12	254G2.36.011	后套管焊合件	Rear housing	1 .	
13	GB879-86	竹 8×40	Slotted spring pin 8×40	3	
14	254D.36.011	万向节总成	Universal joint assembly	2	
15	254G2.36,101	传动轴	Transmission shaft	1 .	
16	GB3452.1-92	O型圈 82.5×3.55	O-ring seal 82.5×3.55	1	
17	254D.36.102	连接座	Connecting seat	1	
18	254D.36.10Į	熱片	Paper gasket	1	
19	GB5783-86	螺栓 M8×45	Hex. head bolt M8×45	3	

万向节总成 Universal joint



万向节总成(Universal joint)

序号 Ser. No.	代号 Part No.&Standard Cord	名称及规格	Name & Specifications	数量 Quantity	备注 Remarks
l	254D.36.126	前轴叉	Short universal joint fork	• [
2	254D.36.113	十-等轴	Universal joint spider	1	
3	254D.36.107	长万向带头	Long universal joint fork	1	
-4	254D.36.019	油封组合件	Grease seal	4	
5	GB309-84	滚针 2×9.8	Needle roller 2×9.8	80	
6	254D.36.114	滚针外圈	Out sleeve of needle roller	4	
7	GB893.1-86	挡圈 20	Circlip for hole 20	4	



变速箱总成 (A) Gearbox (A)

序号 Ser. No	り代号 Part No. & Standard Cord	名称及规格	Name & Specifications	数量 Quantity	备注 Remarks
1	304G2.37.015	主变速换档杆手柄总成	Main shift lever handle	1	
. 2	GB6170-86	螺母M10	Hex. nut M10	. 2	
3	304G2.37.173	主变速操纵杆	Main shift lever	1	
4	304G2.37.172	主变速上杆	Main shift up lever	ļ [
5	GB91-86	销2.5x18	Split 2.5x18	2	
6	GB97.1-85	垫圈8	Chamfered plain washer 8	2	
7	GB882-86	销轴 B8×30	Clevis pin with head B8×30	2	
8	304G2.37.174	转套	Rotate sleeve	1	
9	304G2.37.175	固定套	Fixing sleeve	1	
10	304G2.37.177	连接套	Linking sleeve	1 1	
11	304G2.37.176	緊固螺钉	Fixing bolt	2	
12	GB6170-86	蠓母M8	Hex. nut M8	2	
13	GB894.1-86 ·	挡圈 30	Circlip for shaft 30	1	
14	GB894.1-86	挡圈 16	Circlip for shaft 16	l i	
15	GB97.1-85	垫圈16	Chamfered plain washer 16	2	
16	304G2.37.118-1	压簧	Pressure spring	2	
17	304G2.37.178	主変速下杆	Main shift lower lever		
18	304G2.37.120	拨杆	Sliding lever	2	
19	GB879-86	销5×26	Slotted spring pin 5×26	8	
20	304G2.37.121	III-IV档拨头	III-IV Stiding block	1	
21	304G2.37.122	Ⅰ-Ⅱ档拨头	I - II Sliding block	1	
22	304G2.37.128	梭形档拨头	Patrol sliding block	1	
23	GB3452.1-92	0形醫 15×2.65	O-ring seal 15×2.65	3	
24	304G2.37.183	梭形档下杆	Patrol down level	1	
25	304G2.37.129	梭形档拨叉轴	Patrol fork shaft	ı	

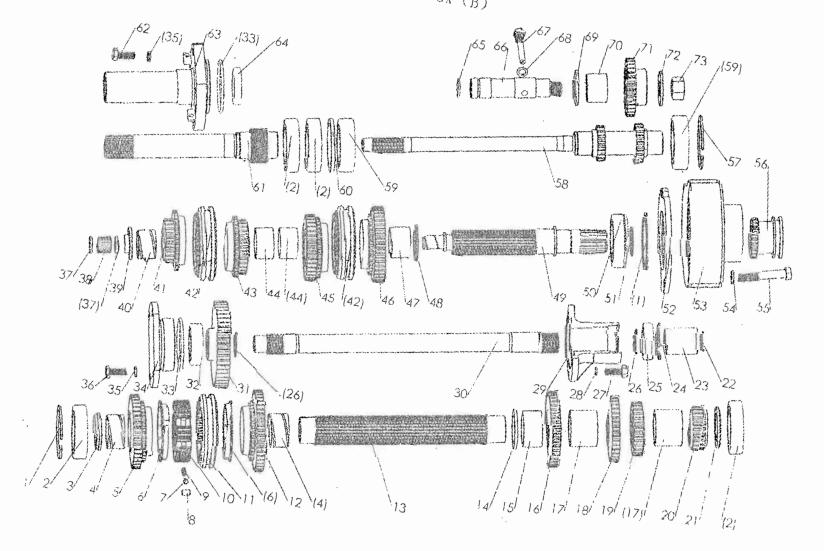
变速箱总成 (A) Gearbox (A)

续表					
序号 Ser. No	大号 Part No. & Standard Cord	名称及规格	Name & Specifications	数量 Quantity	备注 Remarks
26	GB93-87	垫圈 10	Spring lock washer 10	32	
27	GB5783-86	螺栓 M10×25	Hex. head bolt M10×25	26	
28	200.38.024	放油螺栓总成	Oil drain plug	1	
29	12.37.149	组合密封圈	Combined seal washer	1	
30	300.37.150	底盖	Bottom cover	1	
31	300.37.151	底盖纸垫	Paper gasket		
32	200.38.144	衬套	Bush	2	
33	304G2.37.101	变速箱壳体	Gearbox housing	1	
34	304G2.37.117	副变速拨叉轴	Range gear shift fork shaft	1	
3.5	200.37.211	高低档拨叉	Shift fork, Hi-low speed range	₽	
36	200.37.127-i	拨义定位弹簧	Positioning spring, shift fork	4	
37	GB308-84	钢球 9.5	Steel ball 9.5	4	
38	200.38.112	高低档拨销	Shifter peg	1	
39	GB879-86	销 6×28	Slotted spring pin 6×28		
40	200.38.111	操纵轴衬套纸垫	Paper gasket,bush		
41	200.38.113	操纵轴 衬套	Bush, shifter peg		
42	GB93-87	垫圈 8	Spring lock washer 8	6	
43	GB5783-86	爆栓 M8×20	Hex. head bolt M8×20	2	
44	304G2.37.019	高低档换档杆总成	Shift lever, range hi-low speed	i	
45	304G2.37.103	变速箱盖	Gearbox cover	1	

变速箱总成 (A) Gearbox (A)

46 304G2.37.016 梭形档换档杆手柄总成	续表 序号 Ser. No	代号 Part No.& Standard Cord	名称及规格。	Name & Specifications	数量 Quantity	备注 Remarks
48 GB5783-86 螺栓M12×25 Hex. head bolt M12×25 1 49 GB3541-83 垫帽 12 Washer 12 1 50 304G2.37.155 校形档拨叉中轴 Patrol Fork Middle Shaft 1 51 GB3452.1-92 0)形間 11.2×2.65 O-ring seal 11.2×2.65 1 52 304G2.37.127 III-IV档拨叉轴 Shaft, III-IVshift fork 1 53 304G2.37.126 I - 日档拨叉轴 Shaft, I - II shift fork 1 54 450.37.102 互锁销 Mutual locking plunger 1 55 304G2.37.102 变速箱盖纸垫 Gasket, gearbox cover 1 56 304G2.37.130 梭形档拨叉 Patrol fork 1 57 304G2.37.127 III-IV档拨叉 III-IV Fork 1 58 304G2.37.126 J - II 档拨叉 I - II Fork 1 59 GB75-85 螺钉M8×30 Blot M8×30 1	46	304G2.37.016	梭形档换档杆手柄总成	Patrol shift lever handle	1	7
2	47	304G2.37.180	梭形档操纵杆	Patrol shift lever		
The image	48	GB5783-86 *	螺栓M12×25	Hex. head bolt M12×25	1	
51 GB3452.1-92 0形圈 11.2×2.65 O-ring seal 11.2×2.65 I 52 304G2.37.127 III-IV档拨义轴 Shaft, III-IVshift fork I 53 304G2.37.126 I - II 档拨义轴 Shaft, I - II shift fork I 54 450.37.102 互锁钳 Mutual locking plunger I 55 304G2.37.102 变速箱盖纸垫 Gasket, gearbox cover I 56 304G2.37.130 梭形档拨叉 Patrol fork I 57 304G2.37.127 III-IV档拨叉 III-IV Fork I 58 304G2.37.126 I - II 档拨叉 I - II Fork I 59 GB75-85 螺钉M8×30 Blot M8×30 I	49	GB3541-83	垫圈 12	Washer 12		
HI-IV档拨义轴 Shaft, III-IVshift fork 1 1 1 1 1 1 1 1 1	50	304G2.37.155	梭形档拨叉中轴	Patrol Fork Middle Shaft	l l	
53 304G2.37.126 I - II 档拨叉轴 Shaft, I - II shift fork 1 54 450.37.102 互锁销 Mutual locking plunger 1 55 304G2.37.102 变速箱盖纸垫 Gasket, gearbox cover 1 56 304G2.37.130 梭形档拨叉 Patrol fork 1 57 304G2.37.127 III-IV档拨叉 III-IV Fork 1 58 304G2.37.126 J - II 档拨叉 I - II Fork 1 59 GB75-85 螺钉M8×30 Blot M8×30 1	51	GB3452.1-92	0/8圈 11.2×2.65	O-ring seal 11.2×2.65	l l	
54 450.37.102 互锁销 Mutual locking plunger 1 55 304G2.37.102 变速箱盖纸垫 Gasket, gearbox cover 1 56 304G2.37.130 梭形档拨叉 Patrol fork 1 57 304G2.37.127 III-IV档拨叉 III-IV Fork 1 58 304G2.37.126 J - II 档拨叉 I - II Fork 1 59 GB75-85 螺钉M8×30 Blot M8×30 1	· 52	304G2.37.127	III-IV档拨义轴	Shaft, III-IV shift fork	1	
55 304G2.37.102 变速箱盖纸垫 Gasket, gearbox cover 1 56 304G2.37.130 梭形档拨叉 Patrol fork 1 57 304G2.37.127 III-IV档拨叉 III-IV Fork 1 58 304G2.37.126 J - II 档拨叉 I - II Fork 1 59 GB75-85 螺钉M8×30 Blot M8×30 1	53	304G2.37.126	Ⅰ-Ⅱ档拨叉轴	Shaft, 1 - II shift fork	1	
56 304G2.37.130 梭形档拨叉 Patrol fork 1 57 304G2.37.127 III-IV档拨叉 III-IV Fork 1 58 304G2.37.126 J - II 档拨叉 I - II Fork 1 59 GB75-85 螺钉M8×30 Blot M8×30 1	54	450.37.102	互锁销	Mutual locking plunger	1	
57 304G2.37.127 III-IV档拨叉 III-IV Fork 1 58 304G2.37.126 J - II 档拨叉 I - II Fork 1 59 GB75-85 螺钉M8×30 Blot M8×30 1	55	304G2.37.102	变速箱盖纸垫	Gasket, gearbox cover	1	
57	56	304G2.37.130	梭形档拨叉	Patrol fork	1 1	
59 GB75-85 螺钉M8×30 Blot M8×30 1	57	304G2.37.127	III-IV档拨叉	III-IV Fork	1	
	58	304G2.37.126	J-II档拨叉	I - II Fork	1 1	
60 GB3452.1-92 O形圈 10.6×2.65 O-ring seal 10.6×2.65 !	59	GB75-85	螺钉M8×30	Blot M8×30]	
	60	GB3452.1-92	0形圈 10.6×2.65	O-ring seal 10.6×2.65	1	
					ļ .	
		,				

变速箱总成 (B) Gearbox (B)



变速箱总成 (B) Gearbox (B)

事号 Ser. No.	代号 Part No. & Standard Cord	Commence of the second state of the second state of the second se	Name & Specifications	数量 Quantity	新在 Remarks
1	GB305-89	月2カ年 80	Snap ring 80	2	PARTIE AND ADDRESS OF THE PARTIES AND ADDRESS OF
2	GB276-89	轴承 208	Ball bearing 208	4	
3 .	304G2.37.143	梭形档前隔階	Front spacer sleeve, patrol	1 1	
4	304G2.37.141	大衬套	Big bush	2	
5	304G2,37.018	梭形档被动齿轮焊合件	Driven gear, patrol	1	
6	450.37.204	同步环	Synthronization ring	6	
7	450.37.207	 托架	Bracket	9	
8	450.37.208	正销	Stop pin	9	
9	450.37.206	弹簧	Spring	9	
10	304G2.37.142	同步器齿座	Synchronizing gear seat	l i	
11	450.37.202	滑动齿套	Sliding gear sleeve	3	
12	304G2.37.017	前进档被动齿轮焊合件	Driven dear, advance	3	
13	304G2.37.135	中旬轴	Counter-shaft	2	
14	304G2.37.140	梭形档后隔層	Rear Spacer, patrol	2	
15	304G2.37.139	短隔圈	Short spacer	1 1	
16	304G2.37.138	IV档主动齿轮	Driving gear, IV Speed	2	
17	304G2.37.134	长隔套	Long Spacer	28	
18	304G2.37.137	III档主动齿轮	Driving gear, Ill Speed	1	
[9	304G2.37.136	11档主动齿轮	Driving gear, II Speed	1	
20	304G2.37.133	J 档主动齿轮	Driving gear, 1 Speed	1	
21	280.37.111	中旬轴后轴端挡圈	Rear retaining ring, counter-shaft	1	
22	GB893.1-86		Circlip for shaft 28	3	
23	300.37.132-1	输出轴接合套	Transmission shaft	1	
24	GB893.1-86	挡圈 55	Circlip for shaft 55	1	
, 25	GB276-89	轴承 106	Ball bearing 106	i 1	

变速箱总成 (B) Gearbox (B)

续表

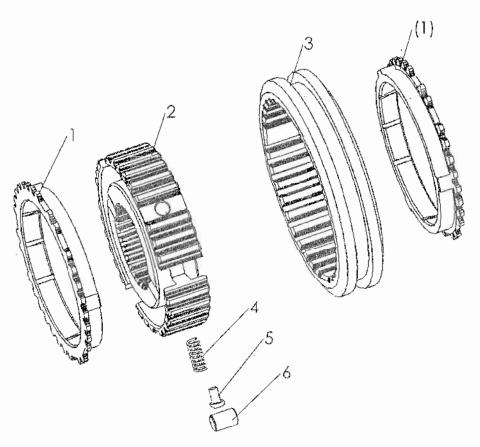
المالية Ser. No.	代号 Part No. & Standard Cord	名称及规格	Name & Specifications	数量 Quantity	备注 Remarks
26	GB894.1-86	挡圈 30	Circlip for shaft 30	2	
27	GB5783-86	螺栓 M8×25	Hex. head bolt M8×25	4	
28	GB93-87	垫圈 8	Spring lock washer 8	6	<u> </u>
29	280.37.110	中间轴后轴承盖	Rear bearing cover, counter-shaft	1	
30	304G2.37.132	动力输出传动轴	PTO transmission shaft	ŧ	
31	300.37.149-A	动力输出传动齿轮(1000/540)	PTO transmission gear (1000/540)	1	For PTO(1000/540)
32 .	GB276-89	轴承 305	Ball bearing 305	į i	
33	GB3452.1-82	O型劑 73×3.55	O-ring seal 73×3.55	2	
34	304Ci2.37.144	中国轴首轴承盖	Front bearing cover, counter-shaft	Į.	
35	GB93-87	整路 10	Spring lock washer 10	31	
36	GB5783-86	螺栓 M10×25	Hex. head bolt M10×25	26	
37	200.37,105	滚针止推瀏	Thrust washer, roller	2	
38	GB309-89	滚针 2.5×19.8	Needle roller 2.5×19.8	28	
39	304G2.37.110	主变速前隔圈	Front spacer, main shift	i	
40	304G2.37.111	薄衬套	Thín bush	1	
41	304G2.37.011	IV档被动齿轮焊合件	Driven gear, IV Speed	ŧ	
42		向步器	Synchronizer	2	
43	304G2.37.012	III档被动齿轮焊合件	Driven gear, III Speed	ļ ,	
44	304G2.37.113	短衬套	Short Bush		
45	304G2.37.013	II.档被动齿轮焊合件	Driven gear, Il Speed	l t	
46	304G2.37.014	工档被动齿轮焊合件	Driven gear, 1 Speed	1	
47	304G2.37.115	长衬套	Long bush	1	
48	304G2.37.110	主变速后履圈	Rear spacer, main shift	1	
49	304G2.37.131	14曲	shaft II	ł ł	
50	GB277-89	轴承 50307	Snap ring ball bearing 50307		

变速箱总成 (B) Gearbox (B)

续表

字号 Ser. No.	代号 Part No. & Standard Cord	名称及规格	Name & Specifications	数量 Quantity	备注 Remarks
51	GB894.1-86	挡蹬 35	Circlip for shaft 35	1	
52	200.37.120	二轴后轴承盖	Rear bearing cover, Shaft Il	ì	
53	200.37.012	行星机构总成	Planet mechanism	1	
54	GB93-87	垫圈 12	Spring lock washer 12	4	
55	GB5782-86	螺栓 M12×70	Hex, head bolt M12×70	4	
56	200.37.212	接合齿套	Stiding gear	1	
57	GB893.1-86	挡圈 80	Circlip for shaft 80	2	
58	304G2.37.!46	一轴常啮合齿轮	Constant-mesh gear, shaft I	ι	
59	GB276-89	轴承 307	Ball bearing 307	1	
60	304G2.37.146	隔套	Spacer	1	
61	300.37.103-A	输入轴(1000/540)	Input shaft (1000/540)	1	For PTO (1000/540
62	GB5783-86	螺栓 M10×30	Hex. head bolt M10×30	4	
63	304G2.37.147	一轴前轴承盖	Front bearing cover, shaft I	1	
64	JB2600-80	油封 SG35×55×10	Oil seal SG35×55×10	1	
65	GB3452.1-82	0型圏 25×2.65	O-ring seal 25×2.65	1	
66	304G2.37.105	中间齿轮轴	Middle Gear Shaft	1	
67	304G2.37.104	中间齿轮轴挡的	Block pin, middle gear shaft	1	
68	GB3541-83	垫圈 10	Washer 10	1	-
69	304G2.37.106	中间齿轮前隔圈	Front spacer, middle gear shaft	1	
70	GB5801-86	滚针轴承 6254905	Needle roller bearing	1	
71	304G2.37.108	梭形档中间齿轮	Middle gear, patrol	l	
72	304G2.37.106	中间齿轮后隔圈	Rear spacer, middle gear shaft	1	
73	GB6171-86	螺母 M20×1.5(左)	Hex. nut M20×1.5(left)	1	

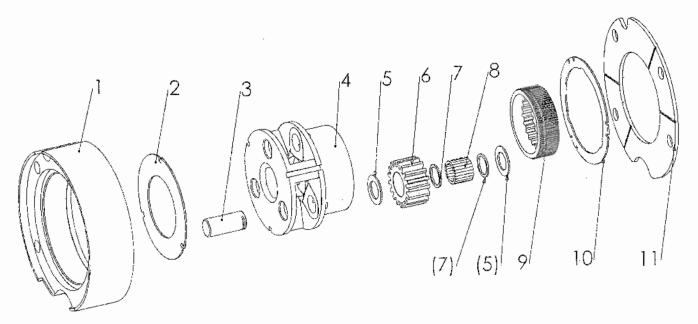
同步器 Synchronizer



同步器 Synchronizer

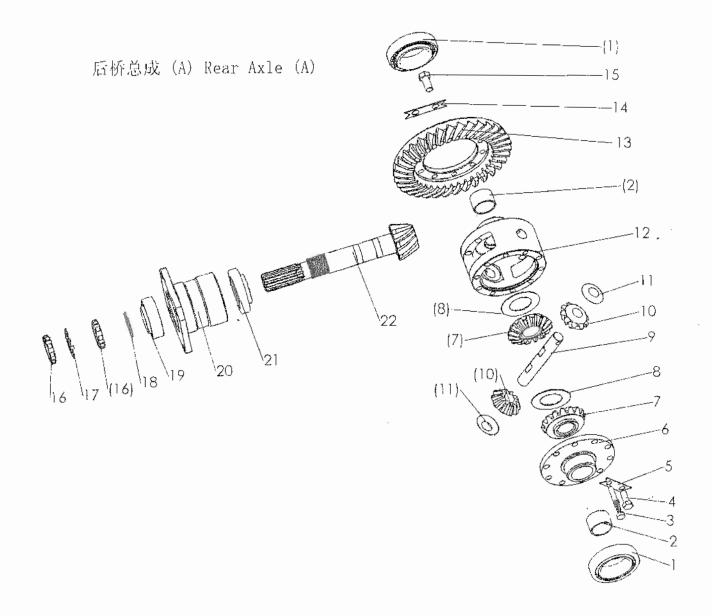
		151 /N AR 13 Y I CH	I OHIZCI		
序号 Ser. No.	代号 Part No. & Standard Cord	名称及规格	Name & Specifications	数量 Quantity	备注 Remarks
1	450.37.204	同步环	Synthronization ring	2	
2	450.37.203	同步器齿座	Synchronizing gear seat	[
3	450.37.202	滑动齿套	Sliding gear sleeve	1	
4	450.37.206	弹簧	Spring	3	
5	450.37.207	托架	Bracket	3	
6	450.37.208	山:销	Stop pin	3	
		ļ			
				ļ	
				•	
			•		
					•
			e.		
					•
		<u></u>			

行星机构总成 Planet Mechanism



行星机构总成 Planet Mechanism

序号 Ser. No.	代号 Part No. & Standard Cord	名称及规格	Name & Specifications	数量 Quantity	备注 Remarks
1	200.37.208	齿圈	Ring gear	1	
2	200.37.201	行星架前垫片	Front shim, planet carrier	1	
3 .	200.37.202	行星齿轮轴	Planet gear shaft	3 .	
4	200.37.209	行星齿轮架	Planet carrier	1	
5	200.37.204	│ 行程轮垫片	Shim, planet gear	6	
6	200.37.207	行星齿轮	Planet gear	3	
7	200.37.203	行星轮滚针隔圈	Needle bearing retainer	_6	
8	GB309-89	滚针 3×19.8	Needle roller 3×19.8	66	
9	200.37.210	行星轮架花键圈	Splined ring, planet carrier		
10	200.37.205	行星架后垫片	Rear shim, planet carrier	l	
11	200.37.206	行星轮架后盖	Rear cover, planet carrier	[



后桥总成(A) Rear Axle (A)

序号 Ser. No.	代号 Part No.& Standard Cord	名称及规格	Name & Specifications	数量 Quantity	备注 Remark
1	GB297-84	轴承 2007111	Tapered roller bearing 2007111	2	7,112
2	200.38.124	衬套	Bush	2	
3	200.38.126	行星轴固定螺钉	Fixing bolt, planet gear shaft	 . l	
4	GB5783-86	螺栓 M10×25	Hex. head bolt M10×25	9	
5	200.38.125	锁紧垫片	Lock piece	5	
6	200.38.117	差速器盖 .	Differential case cover	. 1	
7	200.38.120	半轴齿轮	Half shaft gear	2	
8	200.38.123	半轴齿轮垫片	Shim halfshaft gear	2	
9	300.38.143	行星轴	Planet gear shaft	1	
10	200.38.119A	行星齿轮	Planet gear	2	
11	200.38.122A	行星齿轮垫片	Planet gear shim	2	·
12	200.38.116A	差速器壳	Differential case	1	
13	250.38.118A	主传动被动齿轮	Spiral crown gear	1	
14	200.38.149	锁紧垫片	Lock piece	5	
15	GB5785-87	螺栓 M12×1.5×25	Fine thread hex. head bolt M12×1.5×25	10	
16	200.38.130	锁紧螺母	Lock nut	2	
17	200.38.131	正退垫片	Lock washer	1	
18	200.38.134	锁片	Lock piece	1.	
19	GB297-84	轴承 7507	Tapered roller bearing 7507	·	
20	250.38.128A	主动齿轮轴承座	Bearing seat, spiral bevel pinion	1	
21	GB297-84	轴承 27307E	Tapered roller bearing 27307E	i	
22	304G2.38.110	主传动主动圆锥齿轮	Shank-type spiral bevel pinion	I	

后桥总成 (B) Rear Axle (B) (5) (5)(14) (14) (25) (15)/ [\]24 (14) (5) --19 -----18

23~

后桥总成 (B) Rear Axle (B)

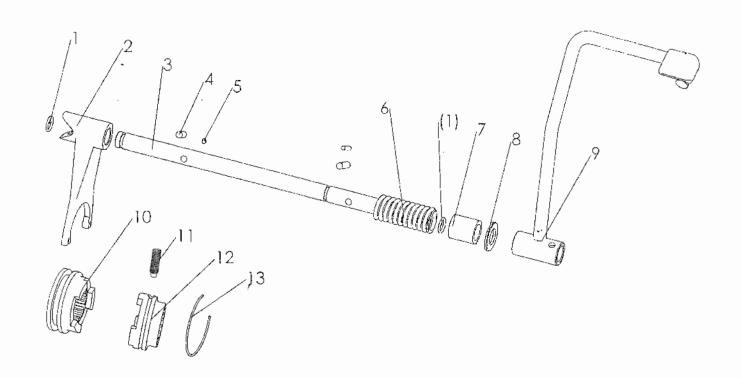
序号 Ser. No.	代号 Part No. & Standard Cord	名称及规格	Name & Specifications	数量 Quantity	备注 R	temarks
5	304G2.38.101-1	后桥壳体	Rear axle case	1		
2	304G2.38.103	上盖板纸垫	Paper gasket upper cover	•		
3	304G2.38.104	上盖板	Upper cover	ŀ		
4	GB97.2-85	垫圈 10	Plain washer 10	7		
5	GB93-87	垫圈 10	Spring lock washer 10	25		
6	GB5783-86 .	螺栓 M10×25	Hex. head boft M10×25	7		
7	200.38.014A	油尺总成	Dipstick	l l		
8	200.38.105	提升器壳纸垫	Paper gasket, lift housing	l l	 	
9	GB5782-86	螺栓 M10×70	Hex. head bolt M10×70	1		
10	GB5783-86	螺栓 M10×45	Hex. head bolt M10×45	7		
11	GB119-86	销 B8×26	Parallel pin B8×26	2		
12	200.38.109	主传动被动齿轮调整垫片	Adjusting shims, spiral crown gear	4组 four sets		
13	GB898-88	螺柱 AM12×38	Double end stud AM12×38	8		
14	GB93-87	垫圈 12	Spring lock washer 12	35		
15	GB6170-86	螺母 M12	Hex. nut M12	20		
16	280-38-107	半轴套管纸垫	Paper gasket	1		
17	GB898-88	螺柱 AM12×35	Stud AM12×35	12		
18	GB5783-86	螺栓 M8×20	Hex. head bolt M8×25	1		
19	GB93-87	垫圈 8	Spring lock washer 8	ī		
20	200.38:160	湖流	End cover	l	:	
21	GB3452.1-92	0形圈 33.5×3.55	O-ring seal 33.5×3.35	1		
22	304G2.38.106	分动箱体纸垫	Paper gasket	1		
23	GB5783-86	螺栓 M10×30	Hex. head bolt M10×30	8		
24	200.38.102	变速箱与后桥联接纸垫	Paper gasket	1		
25	GB5783†86	螺栓 M12×35	Hex. head bolt M12×35	9 .		

后桥总成(B) Rear Axle (B)

645	4.7
9.1	. 3
- 1	4.0

序号 Ser. No.	代号 Part No.& Standard Cord	名称及规格	Name & Specifications	数量 Quantity	备注 Remarks
26	200.38.104	主传动主动齿轮调整垫片。	Adjusting shims, spiral bevel pinion	E纠lone set	
27	GB5786-86	螺栓 M12×1.5×35	Hex. head bolt M12×1.5×35	4	
28	GB5782-86	螺栓 M12×60	Hex. head bolt M12×60	2	
29	GB119-86	们 B8×16	Parallel pin B8×16	2	

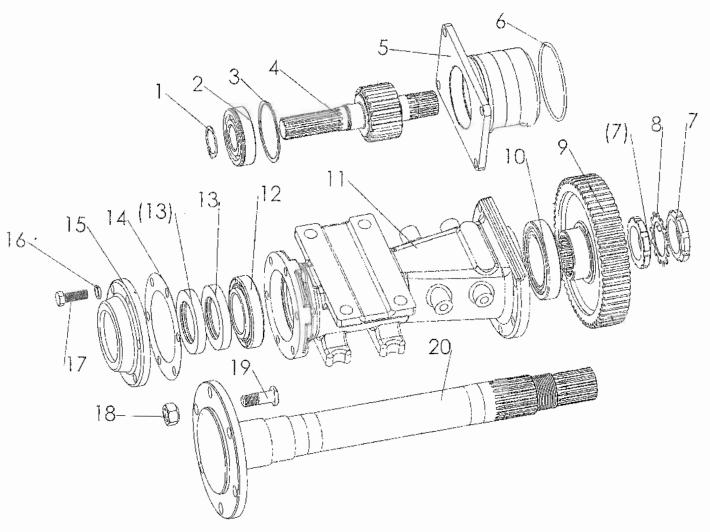
差速锁总成 Differential Lock



差速锁总成 Differential Lock

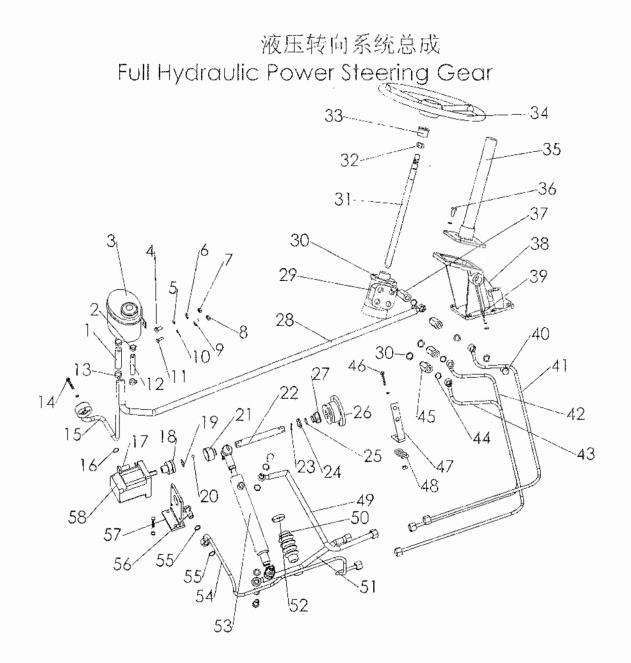
序号 Ser. No.	代号 Part No. & Standard Cord	名称及规格	Name & Specifications	数量 Quantity	备注 Remarks
	GB3452.1-92	O型密封圈 15×2.65	O-ring seal 15×2.65	2	jar 7 . reoman
2	200.38.152	拨叉	Shifting fork		
3	250D.38.153	拨叉轴	Fork shaft	1	
4.	GB879-86	销 8×35	Slotted spring pin 8×35	2	
5	GB879-86	销 5×35	Slotted spring pin 5×35	2	
. 6	200.38.151	弾簧	Spring	3	
7	280.38.150	轴套	Sleeve	1	
8	GB97.2-85	控 獨20	Chamfered plain washer 20-140HV	~ l	
9	304G2.38.022 1	踏杆焊合件	Foot control lever	1	
10	280.38.155	啮合套	Splieing sleeve	1	
11 -	GB75-85	螺钉 M10×16	Sef crewwithdog point M10×20	2	
12	280.38.154	连接套	Joint sleeve	1 1	
1.3	GB3081-82	热镀锌钢丝 I -1.40×260	Galvanized steel wire I -1.40×260	l i	
				į	
				·	
İ					
			•		
				<u> </u>	
	<u></u>				

最终传动总成 Final Transmission



最终传动总成 Final Transmission

GB894.1-86	序号 Ser. No.	代号 Part No. & Standard Cord	名称及规格	Name & Specifications	数量 Quantity	海洋: Remarks
3 GB305-89	1	GB894.1-86	門圈 35	Circlip for shaft 35	1	10 to 2 to 1 day 10 to 200 and
4 280.39.105 土功齿轮 Driving gear 1 5 280.39.107 納承座 Bearing seat 1 6 GB3452.1-82 0兆間 103×3.55 O-ring seal 103×3.55 1 7 300.39.114 領景壁壁 Lock nut 2 8 300.39.115 領景地井 Lock pieces 1 9 280.39.109 被动齿轮 Driven gear 1 10 GB297-84 糖承 2007114 Tapered roller bearing 2007114 1 11 280.39.103 辛納金管 Half shaft housing ! 12 GB297-84 納承 7211 Tapered roller bearing 7211 ! 13 HG4-692-67 池封 SD60×90×12 Oil seal SD60×90×12 2 14 200.39,110 紙垫 Paper gasket ! 15 200.39,102 納承高 Bearing cover ! 16 GB5783-86 螺栓 M12×35 Hex. head bolt M12×35 6 18 300.39,101 后轮数螺阜 Rear hub but 6 19 300.39,102 后轮数螺阜 Rear hub bolt 6	2	GB277-89	轴承 50307	Snap ring ball bearing 50307	ł t	
5 280.39.107 納承座 Bearing seat 1 6 GB3452.1-82 0形閥 103×3.55 O-ring seal 103×3.55 1 7 300.39.114 锁紧螺母 Lock nut 2 8 300.39.115 锁紧垫片 Lock pieces 1 9 280.39.109 被动齿轮 Driven gear 1 10 GB297-84 糖承 2007114 Tapered roller bearing 2007114 1 11 280.39.103 辛納發管 Half shaft housing ! 12 GB297-84 納承 7211 Tapered roller bearing 7211 ! 13 HG3-692-67 油封 SD60×90×12 Oil seal SD60×90×12 2 14 200.39,110 纸型 Paper gasket ! 15 290.39,102 納承證 Bearing cover ! 16 GB93-87 垫閱 12 Spring lock washer 12 6 17 GB5783-86 螺栓 M12×35 Hex. head bolt M12×35 6 18 300.39,101 后轮毂螺母 Rear hub bolt 6	3	GB305-89	正动环 80/86.6	Snap ring 80/86.6	į į	
6 GB3452.1-82	4	280.39.105	主动齿轮	Driving gear	I I	
1	5	280.39.107	轴承座	Bearing seat	1	
8 300.39.115 锁紧整片	6	GB3452.1-82	0形图 103×3.55	O-ring seal 103×3.55	1	
9	7	300.39.114	锁紧螺母	Lock nut	2	
10 GB297-84 糖水 2007114 Tapered roller bearing 2007114 1 11 280.39.103 事納發管 Half shaft housing ! 12 GB297-84 納承 7211 Tapered roller bearing 7211 ! 13 HG4-692-67 油封 SD60×90×12 Oil seal SD60×90×12 2 14 200.39.110 纸垫 Paper gasket ! 15 200.39.102 轴承高 Bearing cover ! 16 GB93-87 垫圈 12 Spring lock washer 12 6 17 GB5783-86 螺栓 M12×35 Hex. head bolt M12×35 6 18 300.39.101 后轮毂螺母 Rear hub nut 6 19 300.39.102 后轮毂螺栓 Rear hub bolt 6	8	300.39.115	锁紧垫片	Lock pieces		
11 280.39.103 事納發管 Half shaft housing ! 12 GB297-84 納承 7211 Tapered roller bearing 7211 ! 13 HG4-692-67 池封 SD60×90×12 Oil seal SD60×90×12 2 14 200.39,110 纸垫 Paper gasket ! 15 200.39,102 納承盖 Bearing cover ! 16 GB93-87 垫圈 12 Spring lock washer 12 6 17 GB5783-86 螺栓 M12×35 Hex. head bolt M12×35 6 18 300.39,101 后轮毂螺母 Rear hub nut 6 19 300.39,102 后轮毂螺栓 Rear hub bolt 6	9	280.39.109	被动齿轮	Driven gear		
12 GB297-84 轴承 7211 Tapered roller bearing 7211 1 13 HG4-692-67 油封 SD60×90×12 Oil seal SD60×90×12 2 14 200.39,110 纸垫 Paper gasket 1 15 200.39,102 轴承盖 Bearing cover 1 16 GB93-87 垫筒 12 Spring lock washer 12 6 17 GB5783-86 螺栓 M12×35 Hex. head bolt M12×35 6 18 300.39,101 后轮毂螺母 Rear hub nut 6 19 300.39,102 后轮毂螺栓 Rear hub bolt 6	10	GB297-84	轴承 2007114	Tapered roller bearing 2007114	Į.	
13 HG4-692-67 油封 SD60×90×12 Oil seal SD60×90×12 2 14 200.39,110 纸垫 Paper gasket 1 15 200.39,102 轴承盖 Bearing cover 1 16 GB93-87 垫圈 12 Spring lock washer 12 6 17 GB5783-86 螺栓 M12×35 Hex. head bolt M12×35 6 18 300.39,101 后轮毂螺母 Rear hub nut 6 19 300.39,102 后轮毂螺栓 Rear hub bolt 6	11	280.39.103	半轴套管	Half shaft housing	<u> </u>	
14 200.39,110 纸垫 Paper gasket 1 15 200.39,102 轴承盖 Bearing cover 1 16 GB93-87 垫閱 12 Spring lock washer 12 6 17 GB5783-86 螺栓 M12×35 Hex. head bolt M12×35 6 18 300.39,101 后轮毂螺母 Rear hub nut 6 19 300.39,102 后轮毂螺栓 Rear hub bolt 6	12	GB297-84	轴承 7211	Tapered roller bearing 7211	!	
15 200.39.102 轴承盖 Bearing cover 1 16 GB93-87 垫閱 12 Spring lock washer 12 6 17 GB5783-86 螺栓 M12×35 Hex. head bolt M12×35 6 18 300.39.101 后轮毂螺母 Rear hub nut 6 19 300.39.102 后轮毂螺栓 Rear hub bolt 6	13	HG4-692-67	油封 SD60×90×12	Oil seal SD60×90×12	2	
5	1 4	200.39,110	纸垫	Paper gasket		
17 GB5783-86 螺栓 M12×35 Hex. head bolt M12×35 6 18 300.39.101 后轮毂螺母 Rear hub nut 6 19 300.39.102 后轮毂螺栓 Rear hub bolt 6	15	200.39.102	轴承盖	Bearing cover	1	
18 300.39.101 后轮毂螺母 Rear hub nut 6 19 300.39.102 后轮毂螺栓 Rear hub bolt 6	16	GB93-87	垫圈 12	Spring lock washer 12	6	
19	17	GB5783-86	螺栓 M12×35	Hex. head bolt M12×35	6	
	18	300.39.101	后轮毂螺母	Rear hub nut	6	
20 280.39.101 平舶 Half shaft [19	300.39.102	后轮毂螺栓	Rear hub bolt	6	
	20	280.39.101	平轴	Half shaft	1	



液压转向器总成 Full Hydraulic Power Steering Gear

序号 Ser. No.	代号 Part No. & Standard Cord	名称及规格	Name & Specifications	數量 Quantity	备注 Remark
1	ЛВ/Т6105-1992	胶管13-100	Hose assy 13-100	1	
2.	JB/T8870-99	、	Hoop 2A (13-20)	3 .	
3	254G2.40.015	转向油箱总成	Steering fuel tank assy]	
4	GB5783-86	螺栓M10×20	Hex. head bolt M10×20	2	
5	GB93-87	垫圈10	Spring lock washer 10	28	
6	GB97.1-86	垫圈10	Spring lock washer 10	2	
7	GB6170-86	螺母 M10	Hex. nut M10	2	
8	GB6170-86	螺母 M8	Flex. nut M8	7	
9	GB97.1-86	垫體 8	Spring lock washer 8	4	
10	GB93-87	垫圈 8	Spring lock washer 8	7	
1.1	GB5783-86	螺栓M8×20	Hex. head bolt M8×20	4	
12	JB/T6105-1992	胶管10-100	Hose assy	1	
13	JB/T8870-99	喉箍 2A(16-25)	Hoop 2A (16-25)	2	
P4	GB5783-86	螺栓M8×45	Hex. head bolt M8×45	3	
15	254G2.40.013	吸油管焊合件	Suction pipe assy of gear pump	1	
16	GB3452.1-92	0形图18×2.65	O-ring seal 18×2.65	1	
17	GB5783-86	螺栓M8×35	Hex. head bolt M8×35	4	
18	254D.40.139	连接套	Connecting sleeve	j	
19	GB893.2-86	指置 12	Circlip for hole 12]	
20	GB308-89	钢球 9	Steel ball 9	. 4	
21	254D.40.162	橡胶护套	Rubber jacket	ı	
22	254D.40.143	连接轴	Connecting shaft	1	
23	GB879-86	销 6×30	Slotted spring pin 6×30	2	
24	254D.40.159	計] [1]	Check ring	2	

液压转向器总成 Full Hydraulic Power Steering Gear

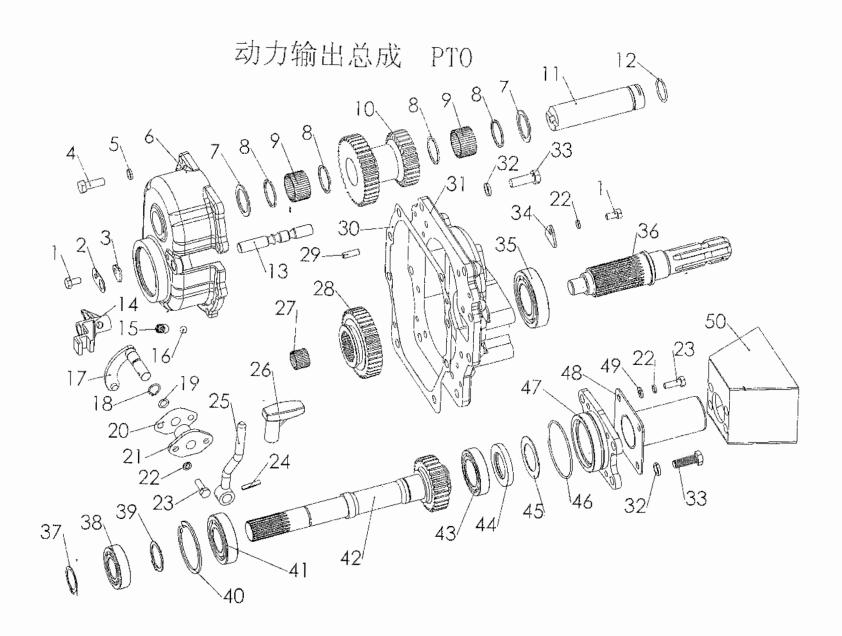
续表

序号 Ser. No.	代号 Part No. & Standard Cord	名称及规格	Name & Specifications	数量 Quantity	备注 Remarks
25	GB3081-82	热镀锌钢丝 1-1.4	Steel wire I-1.4]	
26	254D.40.161	橡胶护套	Rubber jacket	1	
27	254D.40.138	法	Flange	F	
28	254G2.40.011	转向器回油管合件	Oil return pipe assy	1 1	
29	BZZ1-E80	转向器总成	Full hydraulic steering gear	1	
30	GB3541-83	垫圈 20	Washer 20	4	
31	254G2.40.122	转向轴	Steering shaft	1	
32	GB6171-86	螺母 M16×1.5	Hex. nut M16 ×1.5	i	
33 '	304.40.112	橡胶轴承	Rubber sleev	1	
34	200.40.015	方向盘总成	Steering wheel assy	1	
35	254G2.40.035	转向管柱合件	Steering column assy	ì	
36	GB5783-86	螺栓 M10×25	Hex. head bolt M10×25	10	
37	254G2.40.114	接管	Connector	i	
38	254G2.40.0.36	转向器支架合件	Bracket assy	1	
39	GB5783-86	螺栓 M10×40	Hex. head bolt M10×40	8	
40	GB3541-83	铰接螺栓 M16×1.5	Hollow bolt M16×1.5	6	
41	254G2.40.022	转向油缸油管焊合件(一)	Steering cylinder pipe (1)	. 1	
42	254G2.40.024	转向油缸油管焊合件(二)	Steering cylinder pipe (2)	1	
43	254G2.40.032	转向器进油管后段焊合件	Oil delivery pipe back weldment	1	
44 .	GB3541-83	垫圈 16	Washer 16	12	
45	304.40.140	接管 (二)	Connector (2)	3	
46	GB5783-86	螺栓 M8×30	Hex. head bolt M8×30	3	
47	254G2.40.101	管夹(一)	Hose clip (1)	1	
48	254G2.40.102	管夹(二)	Hose clip (2)	l	

液压转向器总成 Full Hydraulic Power Steering Gear

续表

<u> </u>		· · · · · · · · · · · · · · · · · · ·	-p	·	
序号 Ser.No.	代号 Part No. & Standard Cord	名称及规格	Name & Specifications	数量 Quantity	备注 Remarks
49	254D.40.011	軟管总成	Hose assy	1	
50	304.40A.132	橡胶护套	Rubber jacket	1	
51	250D.40.014	软管总成	Hose assy	1	
52	JB/T8870-99	喉箍 2A(44-64)	Hoop 2A (44-64)	1	
53	254G2.40.038	油缸拉杆总成	Steering cylinder assy	1	
54	254G2.40.030	转向器进油管前段焊合件。	Oil delivery pipe forepart weldmen]	
55	GB3541-83	整圈18	Washer 18	2	
56	GB3541-83	铰接螺栓 M8×1.5	Hollow bolt M18×1.5	1	
57	284C.40.012	流泵托架焊合件	Bracket for pump]	
58	HLCB-D06/06	恒流溢流泵	Constant flow pump	1	Spline, left circle



动力输出总成

序号 Ser. No.	. 代号 Part No.& Standand Cord		Name & Specifications	数量 Quantity	备注 Remark
	GB5783-86 °	螺栓 M8×16	Hex. head bolt M8×16	2	
2	300.41B.122	锁紧垫片	Lock washer	l	
3	300.41B.101	拨义轴定位板	Locating plate of shift fork shaft	1	
4	GB5783-86	螺栓 M10×30	Hex. head bolt M10×30	8	
5	GB93-87	垫圈 10	Spring lock washer 10	8	
6	280.41.102-1	双速输出齿轮壳体	PTO gear housing	1	
7	300.41B.103	掛圈	Check ring	2	
8	300.41B.104	拙圈	Check ring	4	
9	GB309-84	滚针 3×23.8	Needle roller 3×23.8	78	-
10	300.41B.106	中间齿轮(540/1000)	Middle gear (540/1000)	I	for 540/1000 rp
<u> </u>	300.41B.107	双速输出中间轴	Middle shaft	1	1
12	GB3452.1-82	O形陶 30×2.65	O-ring seal 30×2.65	1	
13	300.41B.1111	拨叉轴	Shift fork shaft	1	
!4	280.41.112	投义	Shift fork	1	
15	200.37.127-1	拨叉定位弹簧	Shift fork positioning spring	ı	
16	GB308-89	钢球 9.5	Steel ball 9.5	1	
17	280.41.011	转轴焊合件	controlling shaft	1	
18	GB894.1-86	挡圈 15	Circlip for shaft 15	l l	
19	GB3452.1-82	O形圈 10.6×2.65	O-ring seal 10.6×2.65	ı	
20	200.38.111	操纵轴衬套纸垫	bushing gasket	1	
21	200.38.113	操纵轴衬套	Controlling shaft bushing	l	
22	GB93-87	4시원 8	Spring lock washer 8	7	
23	GB5783-86	螺栓 M8×25	Hex, head bolt M8×25	6	

续表

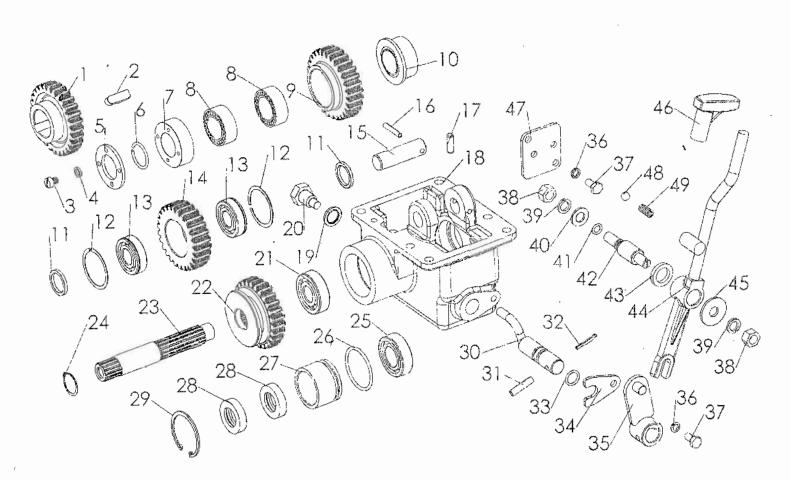
动力输出总成

		, , , , , , , , , , , , , , , , , , , ,			
序号 Ser. No.	代号 Part No.& Standand Cord	名称及规格	Name & Specifications	数量 Quantity	备注 Remarks
24	GB879-86	官 6×28	Slotted spring pin 6×28	l	
'25	280.41.021	动力输出操纵杆焊合件。	PTO control lever	l	
26	280.41.122	动力输出操纵杆手柄	PTO control handle	1	for 540/1000 rpm
27	GB5846-86	轴承 K223020	Bearing K223020	1	
28	300.41B.117	换档齿轮(540/1000)	Shifting gear (540/1000)	l	for 540/1000 rpm
29	GB119-86	销 B8×20	Straight pin B8×26	2	
30	280,41,104	后桥后盖板纸垫	Gasket of rear cover	l	
31	280.41.108-1	后桥后盖板	Rear cover of rear axle	ŧ	
32	GB93-87	垫圈 12	Spring lock washer 12	12	
33	GB5783-86	螺栓 M12×35	Hex. head bolt M12×35	12	
34	300.41B.109	中间轴定位板	Locating plate of middle shaft	Į.	
35	GB276-89	轴承 209	Ball bearing 209	ı	
36	300.41B.114	动力输出轴 (6键花键轴)) PTO shaft (of 6 teeth spline)	1	
37	GB894.1-86	挡圈 30	Circlip for shaft 30	1	
38	GB276-89	轴承 206	Ball bearing 206]	
39	GB894.1-86	挡圈 35	Circlip for shaft 35]	
40	GB893.1-86	挡圈 72	Circlip for hole 72		
41	GB276-89	轴承 207	Ball bearing 207	1	

动力输出总成

序号 Ser. No.	代号 Part No.& Standand Cord	名称及规格	Name & Specifications	数量 Quantity	各注 Remarks
42	304G2.41.123	传动齿轮轴 (540/1000)	Driving gear shaft (540/1000)	1	
43	GB276-89	轴承 108	Ball bearing 108	1	
44	GB13871-92	油封 FB40×62×8	Oil seal FB40×62×8	1	
45	300.41B.125	維封挡圈	Oit seal blocking ring	Ì	2.
46	GB3452.1-82	○形閣 80×2.65	O-ring seal 80×2.65	}	
47	300.41B.115-1	动力输出盖板	Cover	1	
48	300.41.011		PTO shaft shield	1	
49 !	GB97.1-85	垫圈 8-140HV	Plain washer 8-140HV	4	
50	300.41.012	动力输出护罩	PTO shaft profective cover	1	
					l
		:			
				<u> </u>	

分动箱总成 Transfer Case



分动箱总成 Transfer Case

序号 Ser. No.	代替 Part No. & Standard Cord	名称及规格	Name & Specifications	数量 Quantity	备注 Remarks
1	284.42.101-1	中央传动分动齿轮	Power Transfer gear	1	
2	GB1096-79	键 B10×28	Flat key B10×28	j	
3	GB65-85	螺钉 M5×16	Cheese head screw M5×16	4	
4	GB93-87	垫撕 5	Spring lock washer 5	4	
5	304.42.133-1	限位板	Locating plate	i•	
6	GB895.2-86	挡圈 30	Circlip for shaft 30	l 1	
7	304.42.104-1	前屬套	Front spacer	1	
8	GB5801-86	轴承 4524906	Needle voller bearing 4524906	2	
9	284,42.105-1	分功上过轮	Upper idler		
10	304.42.103	后隔套	Rear spacer	1	
11	304.42.116	隔層	Spacer	2	
12	GB305-89	中边环 52/57.9	Stop ring 52/57 9	2	
13	GB277-89	轴承 50205	Ball bearing with stop ring groove 50205	2	
14	284.42.117	分功下过轮	Lower idles	, ,	
1.5	304.42.118	小 轴	Lower idler shaft	1	
16	GB879-86	销 6×50	Slotted spring pin 6 * 50	1	
17	GB119-86	們 A8×30	Parallel pin A8×30	2	
18	304.42.109-1	分动箱体	Transfer case housing	ı	
19	12.37.149	组合密封基础	Combined seal washer	l l	

续表

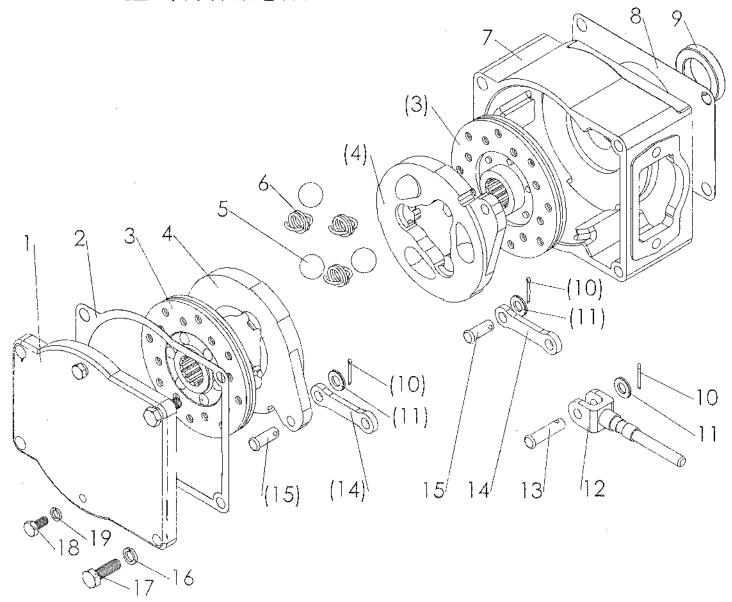
分动箱总成 Transfer Case

: # 4K		23 EAST JULY 16TV 14YY	timiner Case		
序号 Ser. No.	代号 Part No. & Standard Cord	名称及规格	Name & Specifications	数量 Quantity	备注 Remarks
20	200.38.024	放油螺塞总成	Oit drain plug	ł	
21	GB276-89	轴承 304	Ball bearing 304	l l	
22	254G2.42.106	分动箱齿轮	Sliding gear	1	
23	254D.42.107	分动箱轴	Transfer case shaft	1	
24	GB894.1-86	挡圈 25	Circlip for shaft 25	l l	
25	GB276-89	轴承 205	Ball bearing 205		
26	GB3452.1-82	O形閥 45×3.55	O-ring seal 45×3.55)	
27	304.42.108	油料性	Oil seal seat	1	
28	HG4-692-67	油封 PG25×42×10	Oil seal PG25×42×10	2	
29	GB893.1-86	指圖 55	Circlip for hole 55		
30	304.42.012-1	拨杆焊合件	Shifter peg	1	
31	GB879-86	销 8×32	Slotted spring pin 8×32	ı	
32	GB879-86	削 5×32	Slotted spring pin 5×32		
3.3	GB3452.1-82	O形图 15×2.65	O-ring seal 15×2.65	i i	
34	304.42.111	定位板	Locating plate	1	
35	254D.42.013-1	摇劈焊合件	Rocker arm	1	
36	GB93-87	垫圈 8	Spring lock washer 8	3	
37	GB5783-86	螺栓 M8×16	Hex. head bolt M8×16	3	
38	GB6170-86	螺母 M12	Hex. nut M12	2	
39	GB93-87	垫圈 12	Spring lock washer 12	2	
40	GB97.1-85	垫圈 12-140HV	Plain washer 12-140HV	ł	
4]	GB3452.1-92	O形間 9×2.65	O-ring scal 9×2.65	1	

续表 分动箱总成 Transfer Case

		VA -ATJUDITUM	LI MINIOI CHILL		
序号 Ser. No.	代号 Part No. & Standard Cord	名称及规格	Name & Specifications	数量 Quantity	浴注 Remarks
42	254D.42.134	支承額	Pivot shaft	!	
43	254D,42.133	隔套	Spacer	1	
44	254D.42.014-2	操纵杆总成	Control lever	1	
45	GB96-85	推閱 12-140HV	Plain washer 12-140HV		
46	304.42.134	分动籍操纵杆手柄	Transfer control handle	1	
47	304.42.115	- 投板	Positioning plate	!	
48	GB308-84	鹤球 10	Steel ball 10	1	
49	304.42.114	弹簧	Spring	1	
]			
		5			
				1	
				1	
				Ĭ	
		ĺ			
		ļ			

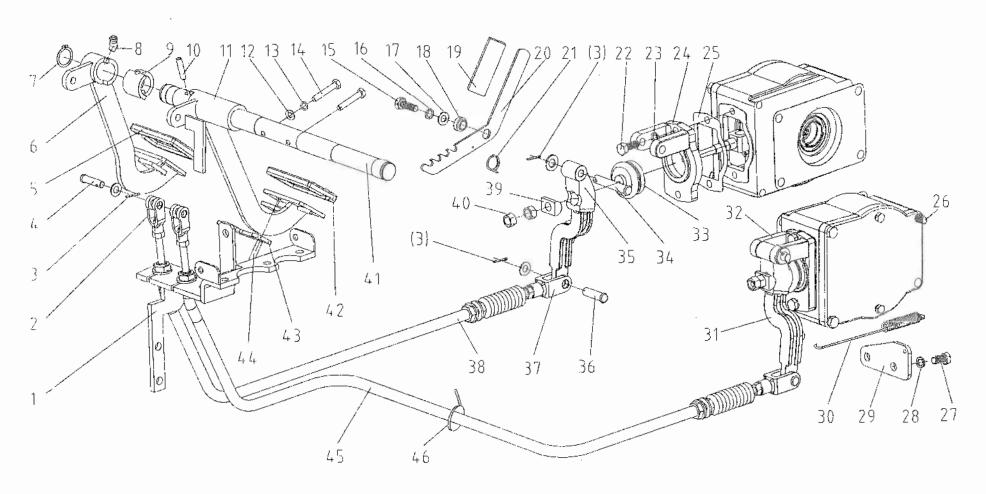
盘式制动器总成 Disc Brake



盘式制动器总成 Disc Brake

序号 Ser.No.	代号 Part No.& standard code	名称及规格	Name & Specifications	数量 Quantity	各注: Remarks
1	280.43.102-1	制动器蓝	Brake cap	2	
2	280.43.112-1	纸垫	Brake cap gasket	2	
3	280.43.012-1	从动盘总成	Brake driven disk	4	
4	280.43.113-1	压盘	Brake pressure plate	4	
5	GB308-89	钢球 7/8"	Steel ball 7/8"	6	
6	280.43.114	回位弹簧	Return spring	6	
7	280.43.101-1	制动器壳体	Brake housing	2	
8	280.43.122-1	纸垫	Brake gasket	2	
9	HG4-692-67	油封 SG32×52×12	Oil seal SG 32×52×12	2	
10	GB91-86	销 2.5×20	Split pin 2.5×20	6	
11	GB97.2-85	垫圈 10	Plain washer 10	6	
12	280.43.117-1	调节杆	Adjustting rod	2	
13	GB882-86	销 B10×40	Clevis pin with head B10×40	2	
14	280.43.116-1	拉板	Draw plate	4	
15	GB882-86	悄 B10×26	Clevis pin with head B10×26	4	
16	GB93-87	垫圈 10	Spring lock washer 10	4	
17	GB5783-86	螺栓 M10×30	Hex. head bolt M10×30	4	
18	GB5783-86	螺栓 M8×16	Hex. head bolt M8×16	4	
19	GB93-87	垫置 8	Spring lock washer 8	4.	

制动器操纵机构总成 Brake Control Mechanism



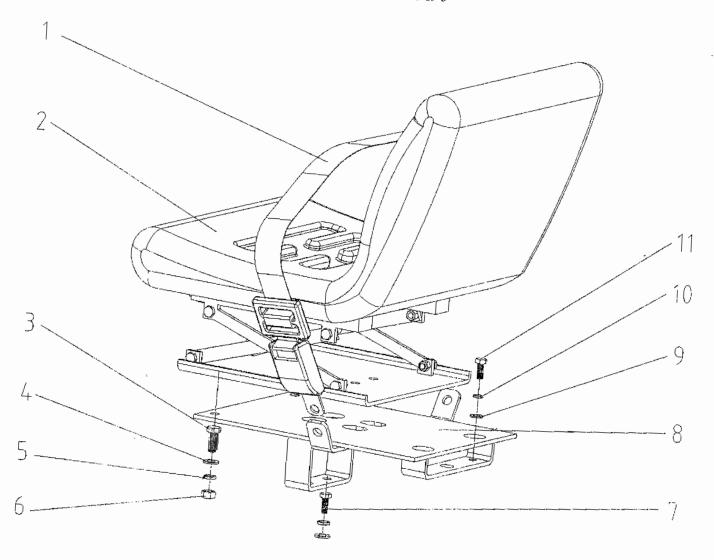
制动器操纵总成 Brake Control Mechanism

序号 Ser. No.	代号 Part No.& standard code	名称及规格	Name & Specifications	数量 Quantity	备注 Remark
25	280.43.103	纸棒	Paper gasket	1	
126	GB899-88	螺柱 GM12×130	Double end Stud GM12×130	4	
.27	GB5783-86	螺栓 M12×25	Hex. head bolt M12×25	4	
28	GB93-87	热圈 12	Spring lock washer 12	4	
29	280.43.120	挂板	Link plate	2	
30	280.43.111	外回位弹簧	Outter return spring	2	
31	280.43.108-1	左摇臂 、	Left rocker arm	1	
32	280.43.104	左搖臂支座	Left rocker arm pedestal	į	
33	280.43.118	密封套	Seal cartriage	2	
34	GB882-86	销轴 B10×70	Clevis pin with head B10×70	2	
35	280.43.109-1	右揺臂	Right rocker arm	1	
36	GB882-86	销轴 B10×40	Clevis pin with head B10×40	2	İ
37	250D.43.107	连接叉	·Rod clevis	2	
38	254G2.43.014	右制动软轴组合件	Right brake thread	Į į	
39	280.43.105	自位垫块	Self-aligning block	2 .	
40	GB 6170-86	螺母 M12	Hex. nut M12	4	
41	254G2.43.101	制动器轴	Brake pedal shaft	l	
42	254G2.43.107	左踏板套	Left pedal sleeve] 1	
43	254G2,43.106	连锁片	Interlock piece	1	
44	GB879-86	销 8×26	Slotted spring pin 8 × 26	i	
45	254G2.43.015	左制动软轴组合件	Left brake thread	1	
46	ZD150×8	可松开式紧锁扎带。	Binder	8	

制动器操纵总成 Brake Control Mechanism

DE C. Car No.	代号 Part No.& standard code	名称及规格	Name & Specifications	数量 Quantity	备注 Remarks
1) ') Ser. No.	254G2.43.001		Brake thread braket weldment	22 41 Quantity	mrr. Kemarks
1		软轴支撑架焊合件		,	
2	254G2.43.102	拉杆义头	Brake bar elevis	2	
3	GB91-86	销 3.2×20	Split pin 3.2×20	6	
4	GB882-86	销轴 B10×30	Clevis pin with head B10×30	2	
5	254G2.43.107	右踏板套	Right pedal sleeve	l	
6	254G2.43.013	右制动踏杆焊合件。	Rignt brake pedal	ļ. l	
7 .	GB894.1-86	挡辔 28	Circlip for shaft 28	1	
8	GB1153.89	油棒45 M10×1	Angle grease nipple 45 M10×1	2	
9	254G2.43.108	限位套	Limitted sleeve	1	
10	GB879-86	销 8 × 40	Slotted spring pin 8 × 40	[
11	254G2.43.012	左匍幼踏杆焊合件。	Left brake pedal	l	
12	GB97.1-85	整圈 8	Plain washer 8	2	
13	GB93-87	垫圈 8	Spring lock washer 8	6	
!4	GB29.1-88	螺栓 M8×45	Hex. head bolt 8×45	2	
15	GB5783-86	螺栓 M10×30	Hex. head bolt M10×30	8	
16	GB93-87	垫圈 10	Spring lock washer 10	9	
17	GB97.1-85	垫圈 10	Plain washer 10	4	
18	254G2.43.105	压套	Press-in sloeve]	
19	300.21B.129	离合器手柄套	Clutch handle sleeve	1	
20	· 254G2.43.104	停车手柄	Parking handle] 1	
21	200.43.126	扭簧	Torsion coil spring	1	
22	GB5783-86	螺栓 M10×25	Hex. head bolt M10×25	5	
23	GB93-87	垫間 10	Spring lock washer 10	9	
24	280,43,110	有摇臂支座	Right rocker arm pedestal	1	

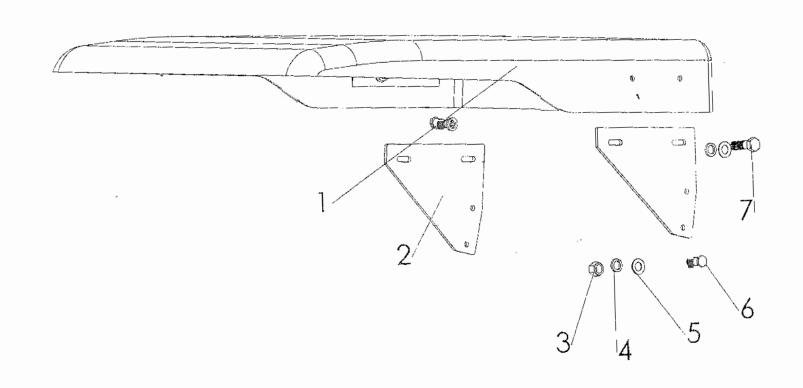
座椅总成 Seat



座椅总成 Seat

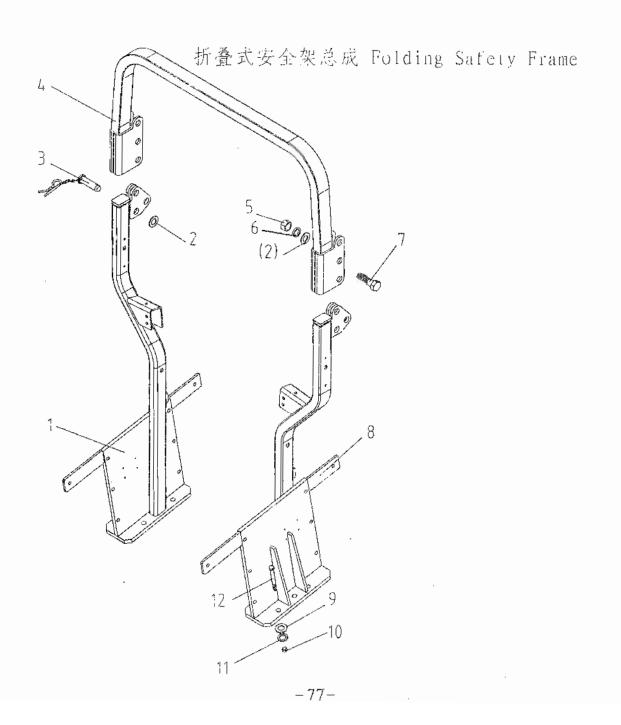
形号 Ser. No.	代号 Part No.& standard code	名称及规格	Name & Specifications	数量 Quantity	备/i·	Remarks
l	300.44B.012A	安全带	Safety belt	. i		
2	254-2.001A	座椅	Seat	į į		
3	GB5783-86	螺栓 M10×25	Hex. head bolt M10×25	6		
4	GB97.1-85	垫圈 10	Plain washer 10	8		
5	GB93-87	垫圈 10	Spring lock washer 10	8		
6	GB6170-86	螺母 M10	Hex. nut M10	4		
7	GB5783-86	螺栓 M10×20	Hex. head bolt M10×20	2		
8	304G2.44.011	座椅支架焊合件	Seat bracket weldment	1		
9	GB97.1-85	垫圈 8	Plain washer 8	2		
10	GB93-87	垫圈 8	Spring tock washer 8	2		
l 1	GB5783-86	螺栓 M8×20	Hex. head bolt M8×20	2		
				ļ		
te .						
				1		

遮阳棚总成 Sunshade



遮阳棚总成 Sunshade

		經門伽西 /X	Sunshaue		
序号 Ser. No.	代号 Part No. & Standard Cord	名称及规格	Name & Specifications	数量 Quantity	备注 Remarks
1	300.45.011	遮阳棚镶合件	Sunshade	l	
2	300.45.102	连接板	Connecting board	<u> </u>	
3	GB6170-86	螺母M12	Hex. nut M12	8	
4	GB93-87	垫圈12	Spring lock washer 12	8	
5	GB97.1-85	整圈12-140HV	Plain washer 12-140HV	16	
6	GB5782-86	螺栓M12×65	Hex. head bolt M12×65	4	
7	GB5782-86	螺栓M12×35	Hex. head bolt M12×35	4	
	ļ				
	į				
		,			
					•
			!		



折叠式安全架总成 Folding Safety Frame

序号 Ser.No.	代号 Part No.& Standand Cord	名称及规格	Name & Specifications	数量 Quantity
]	254G2.46.011	安全架左撑杆焊合件	Left support frame	1
2	GB97.1-85	垫圈24	Plain washer 24	4
3	254G2.46.015	锁销连接总成	Lock pin	2
4	280.46D.012	安全架上框焊合件	Upper frame weldment	1
5	GB6170-86	螺母M24	Hex.nut M24	2
6	GB93-87	垫圈24	Spring lock washer 24	2
7	GB5782-86	螺栓M24×100	Bolt M24×100	2
8	254G2.46.012	安全架右撑杆焊合件。	Right support frame	1
9	GB97.1-85	垫圈16	Spring lock washer 16	8
10	GB6170-86	螺母M16	Hex.nut M16	8
11	GB93-85	垫攤16	Spring lock washer 16	8
12	GB5782-86	螺栓M16×175	Bolt M16×175	8

机罩仪表罩总成 Hood and Panel 30 31 33 -79-

机罩仪表罩总成 Hood and Panel

序号	Ser. No.	代号 Part No. & standard code	名称及规格	Name & Specifications	数量 Quantity	备注 Remarks
	1	GB6170-86	螺母 M5	Hex. nut M5	2	
	7	300.47.113	标牌安装板	Name plate carrier	1	
	3	300.47.106A-1	东风标牌	Name plate	Ē.	英文标牌
	4	350.47A.104	标牌整套	Name plate cushion sleeve	2	English Name plate
	5	GB93-87	垫圈 5	Spring lock washer 5	4	
	6	250D.47.112-1	机罩石前支架	Right, front bracket, hood	1	
	7	250D.47.103-1	机罩左前支架	Left, front bracket, hood	1	
	8	GB97.1-85	垫圈 10-140HV	Plain washer 10	4	
	9	GB93-87	垫圈 10	Spring lock washer 10	4	•
	10	GB5783-86	螺栓 M10×25	Hex. head bolt M10×25	4	
	1]	GB6170-86	螺母 M8	Hex. nut M8	10	
	12	GB93-87	垫圈 8	Spring tock washer 8	10	
	13	GB97.1-85	垫圈 8-140HV	Plain washer 8-140HV	10	
	14	GB5783-86	螺栓 M8×25	Hex. head bolt M8×25	8	
	15	254G2.47.013	左侧板合件	Left side shield	1	
	16	GB91-86	销 3.2×30	Split pin 3.2×30	2	!
	17	YQ8/18 250 610 100	压縮气弹簧	Air spring	2	
	18	254G2,47.101	机罩连接板	Hood fixing plate	2	
	19	254G2.47.107	侧板连接板	Side fender fixing plate	2	
	20	254G2.47.104	左后侧板	Left-rear side shield	ì	
	21	GB6170-86	螺母 M6	Hex. nut M6	6	
	22	GB818-85	螺钉M6×20	Philips pan head screw M6×20	18	
	23	GB93-87	韓隆 6	Spring took washer 6	18	
	24	GB97.1-85	垫圈 6-140HV	Plain washer 6-140HV	18	
	25	254G2.47.106	机單后罩板	Rear shield	1	
	26	254G2.47.012	电器安装板焊合件	Installation plate, electric appratus	1	

机罩仪表罩总成 Hood and Panel

结表

序号 Ser.No.	代号 Part No. & standard code	名称及规格	Name & Specifications	数量 Quantity	备注 Remarks
27	GB818-85	螺钉 M5×12	Philips pan head screw M5×12	4	
28	GB97.1-85	垫圈 5-140HV	Plain washer 5	4	
29	254G2.47.102	工字板	Gear shift gate	1	
30	250D.47.113A	橡胶圈	Rubber ring	1	
31	254G2.47.105	右后侧板	Right-rear side shield	1	
32 :	254G2.47.014	右侧板合件	Right side fender	1	
33	254G2.47.011	机罩合件	Engine hood	1	
	1				
	·				
	1	}			
			,		

电气系统总成 -Electrical System

电气系统总成

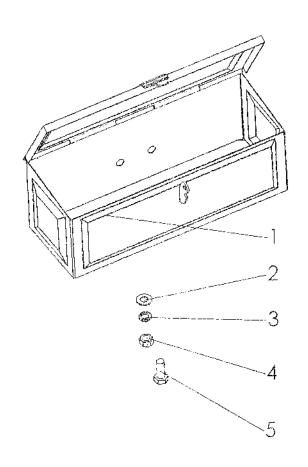
Electrical System

1875	Ser. No.	代号 Part No. & Standard Cord	名称及规格	Name & Specifications	数量 Quantity	治疗: Remarks
1	1	250D.48.016	- 原源	Head lamp	2	- AAAA-A-A-A-A-A-A-A-A-A-A-A-A-A-A-A-A-
	2	DE-124D	MIN	Horn		
	3	250D.48.017	前信号灯	Front turn signal lamp	2	
	4	254G2.48.011	前线束	Front wiring harness	l	
	5	6-QW-80	免维护蓄电池	Battery	1	
	6	254G2.48.015	蓄电池电缆线	Battery cable	1	
	7	XXWG92701	水温传感器	Water temperature sensor		
	8	31/1 L	发电机	Generator		
	9	ZD300X8	可松开式锁式摆带。	Cincture	2	
	10	250D.48.101	电缆线接头护套	Cable splice jacker		
	11	QD	起动电机	Starting motor	l l	
	12	XXGG90501	转速传感器等	Rotation speed senser	1	
	13	XXYGB92201	油压传感器	Oil pressure sensor	ì	
	! 4	10-12-55	电热等	pre-heating plug	1	
	15	254G2.48.012	封线束	Main wiring harness	[
	16	254G2,48.024	组合仪表	Combination meter	!	
	17	AX102	保验丝盒	Fuse box	j	
	18	300.48B.103	保险丝盒安装支架。	The setting of fuse-box		
	19	FÚLL	电子调节器	Voltage regulator	:	
	20	ZD150X8	可松开式锁式扎带。	Cincture	- 10	
	21	200.48B.108	线火	Wire clip	3	
	22	JK938A	前照灯开关	Head lamp switch	1	
	23	JK938A	驻车因光灯开关	Parking flasher	i	
	24	JK938A	喇叭开关	Horn button	1	

电气系统总成 Electrical System

序号 Ser. No	. 代号 Part No.& Standard Cord	名称及规格	Name & Specifications	数量 Quantity	备注 Remarks
25	JK938A	左转向灯开关	Turning indicator switch	ŀ	
26	JK938A	右转向灯开关	Turning indicator switch	. 1	
27	JK938A	后照灯开关	Tail lamp switch	1	
28	SG152	电子闪光器	Flasher	1	
29	300.48B.107	起动开关标牌	Starting switch scutcheon	1	
30	JK406B	预热起动开关	Pre-heating starting switch	2	
31	XXRG90601A	油量传感器	Qil tevel sensor	. L	
32	254G2.48.013	左挡泥板线束	Left-rear wiring harness		
33	254G2.48.019	052型组合后灯	Combination rear signal lamp	9	
34	254G2.48.018	053型后照灯	Tail lamp	2	
35	JB1041	起动安全开关	Security switch		
36	JK231B	制动灯开关	Brakelight switch	. 1	
37	254G2.48.014	右挡泥板线束	Right-rear wiring harness	1	
58	350.48C.010	电熄火器总成	Electrical choke	I	
			•		

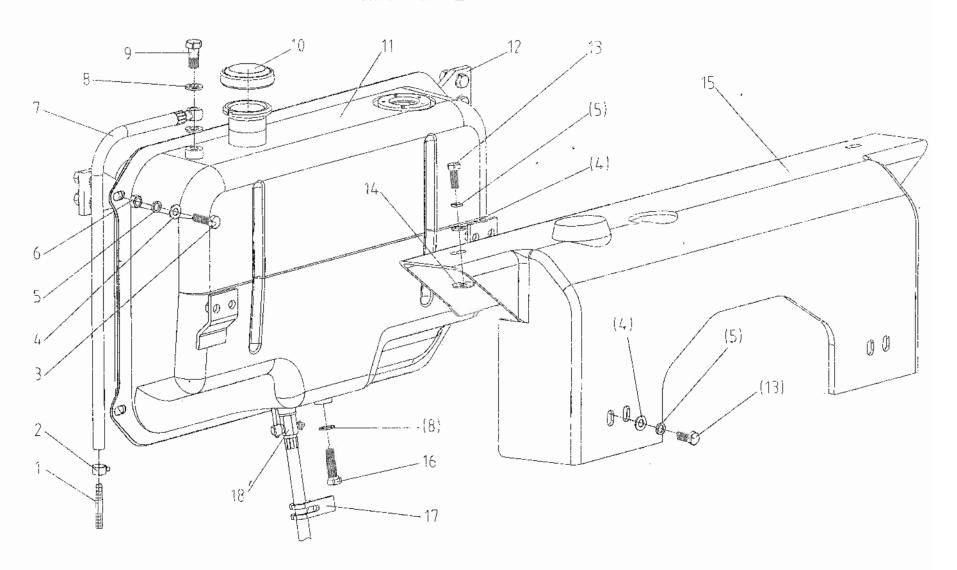
工具箱总成 Tool Box



工具箱总成 Toolbox

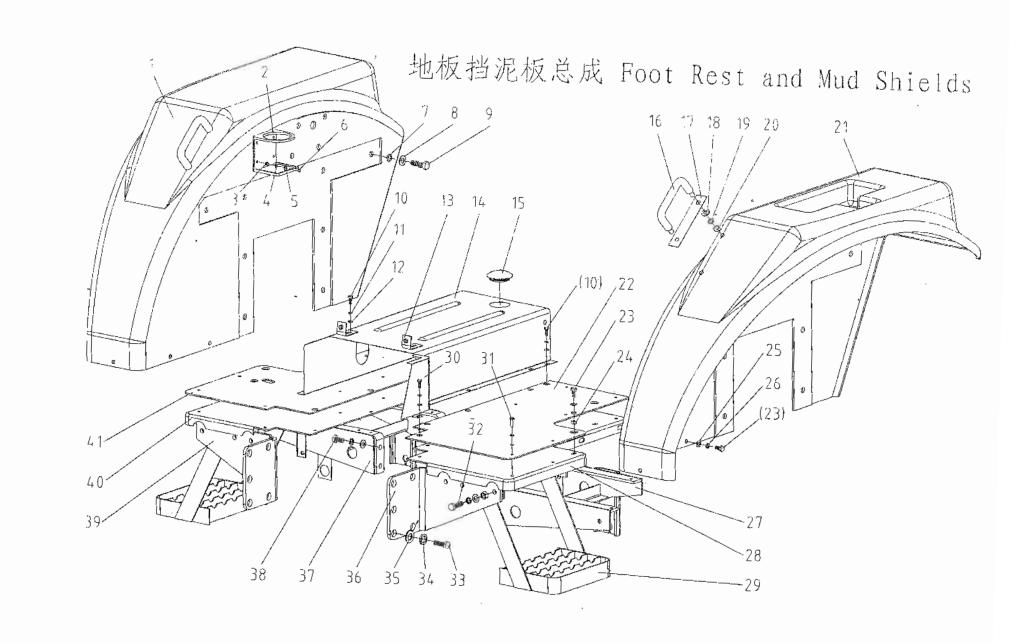
序号 Ser. No.	代号 Part No. & Standard Cord	名	称及规格	Name & Specifications	数量 Quantity	备注	Remarks
1	450.49.001	工具箱	1	Toolbox	1		
2	GB97.1-85	垫圈	10	Plain washer 10-140HV	2		
3	GB93-87	垫圈	10	Spring lock washer 10	2		
4	GB6170-86	螺母	M10	Hex. nut M10	2		
5	GB5783-86	螺栓	M10×20	Hex. head bolt M10×20	2		
						1	

燃油箱总成 Fuel Tank



燃油箱总成 Fuel Tank

序号 Ser. No.	代号 Part No.& standard code	名称及规格	Name & Specifications	数量 Quantity	备注 Remarks
f	254G2.50.117	油管转接头	Oil pipe connector	ì	
2	JB/T8870-99	嗾籠 2A(13-20)	Hoop 2A (13-20)	2	
; 3	GB5783-86	螺栓 M10×35	Hex. head bolt M10×35	8	
. 4	GB97.1-85	垫圈 10	Plain washer 10	16	
5	GB93-87	整圈 10	Spring lock washer 10.	16	
6	GB6170-86	螺母 M10	Hex. nut M10	16	
7	254G2.50.012	燃油回油管路总成	Fuel return pipe	1	
8	GB3451-83	垫圈 12	Copper Washer 12	4	
9	GB3451-83	铰接螺栓 M12×1.25	Hollow hex.head bolt M12×1.25	1	
10	195.01300	燃油箱盖	Fuel tank cap	1	
11	254G2.50.011	燃油箱焊合件	Fuel tank	I	
12	254G2.50.102	固定板	Locating board	2	
13	GB5783-86	螺栓 M10×25	Hex. head bolt M10×25	6	
14	254G2.50.103	调整垫片	Adjusting shim	按需要	
15	254G2.50.101	油箱护罩	Fuel tank hood	1	
16	GB5786-86	螺栓 M12×L25×16	Hex.head fine pitch bolt M12×1.25×16	1	
17	200.48B.108	线夹	Wire clip	2	
18	254G2.50.013	燃油输油管路总成。	Fuel delivery pipe] [

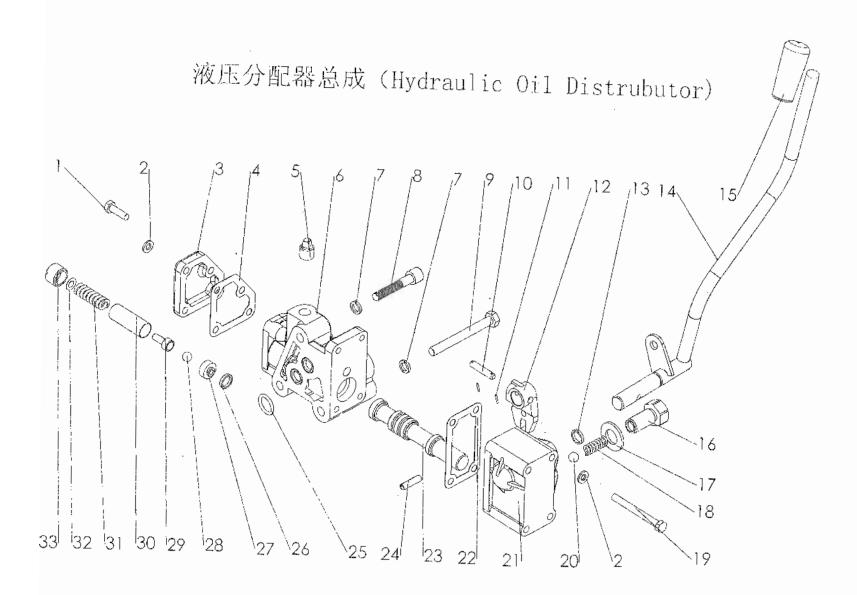


地板挡泥板总成 Foot Rest and Mud Shields

序号 Ser. No.	代号 Part No.& standard code	· 名称及规格	Name & Specifications	数量 Quantity	备注 Remarks			
1	254G2.51.011	左挡泥板合件	Left mud Shield	j				
2	JW-l	茶几	Cup holder	l				
3	GB6170-86	螺母 M5	Hex. nut M5	4				
4	GB93-87	垫圈 5.	Spring lock washer 5	4				
5	GB97.1-85	垫圈 5	Plain washer 5	4				
6	GB819-85	螺钉 M5×20	Philips pan head screw M5×20	4				
7	GB97.1-85	垫圈 12	Plain washer 12	16				
8	GB93-87	垫圈 12	Spring lock washer 12	16				
9	GB5783-86	螺栓 M12×40	Hex. head bolt M12×40	16				
10	GB5783-86	螺栓 M6×16	Hex. head bolt M6×16	11				
1	GB93-87	垫圈 6	Spring lock washer 6	26				
12	GB97.1-85	垫閥 6	Plain washer 6	26				
13	254G2.51.020	机罩连接板焊合件	Engine hood connecting board	2				
14	254G2.51.014	变速箱罩板焊合件	Gear-box cover plate	1				
15	254G2.51.141	加油口盖	Fuel tank cap	1				
16	300.47.212-1	拉手组合件	Handle	2				
17	200.47.203	垫板	Lining plate	2				
18	GB97.1-85	垫圈 10 .	Plain washer 10	13				
19	GB93-87	垫圈 10	Spring lock washer 10	13				
20	GB6170-86	螺母 M10	Hex.nut M10	9				
21	254G2.51.018	右挡泥板合件	Right mud shield					
22	254G2.51.103	右橡胶地板	Rubber pad., right foot rest	1				
23	GB5783-86	螺栓 M8×16	Hex. head bolt M8×16	17				
24	GB6170-86	螺母 M8	Hex. nut M8	6				

地板挡泥板总成 Foot Rest And Mud Shields

序号 Ser.No.	代号 Part No.& standard code	名称及规格	Name & Specifications	数带 Quantity	备注	Remarks
2.5	GB97.1-85	垫圈 8	Plain washer 8	17		
26	GB93-87	垫圈 8	Spring lock washer 8	17		
27	254G2.51.016	右支架总成	Right braket	l I		
28	254G2.51.017	右地板焊合件	Right foot rest	1		
29	254G2.51.013	车梯焊合件	Foot ladder	2		
3Õ	254G2.51.019	护罩总成	Cover			
31	GB818-85	螺钉 M6×20	Cross recessed pan head screw M6×20	15		
32	GB5783-86	螺栓 M10×35	Hex. head bolt M10×35	5		
33	GB5783-86	螺栓 M16×35	Hex. head bolt M16×35	10		
34	GB93-87	垫圈 16	Spring lock washer 16	10	į	
35	GB97.1-85	垫圈 16	Plain washer 16	10	į	
36	254G2.51.107	右前支架	Right-front braket	1	ĺ	
37	25462, 51, 015	左支架总成	Left braket	1		
38	GB5783-86	螺栓 M10×20	Hex. head bolt M10×20	4		
39	254G2.51.106	左前支架	Left-front braket	1 .		
40	254G2.51.012	左地板焊合件 1	Left foot rest	1		
41	254G2.51.101	左橡胶地板	Rubber pad , left foot rest	ŀ		



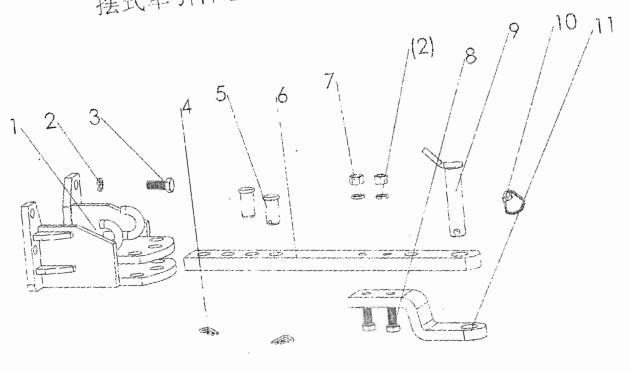
液压分配器总成 Hydraulic Oil Distributor

序号 Ser. No.	代号 Part No. & Standard Cord	名称及规格	Name & specifications	数量 Quantity	备注 Remarks
1	GB5783-86	螺栓 M6×20	Hex. head bolt M6×20	4	**************************************
2	GB97.1-85	垫間 6-140HV	Plain washer 6-140HV	8	
3	200.55.131	端龍	End cover	1	
4	200.55.132	端盖纸垫	Paper gasket		
5	GB3289.31-82	外方管堵R1/4	Square head pipe plug R1/4	1	
6	300.55.133-A	分配器壳体	Distributor body	1	
7	GB93-87	韓國8	Spring lock washer 8	3	
8	GB70-85	螺钉 M8×25	Hex.socked cap screw	2	
9	GB5781-86	螺栓 M8×75	Hex. head bolt M8×75	1	
10	GB880-86	销 6×30	Pin 6×30	1	
11	GB91-86	销 1.6×10	Split pin 1.6×10	2	
12	200.55.128	拔叉	Fork	1	
13	GB3452.1-82	O形圈 15×2.65	O-ring seal 15×2.65	j	
14	254G2.55.015	手柄焊合件	Handle assy	1	
15	200.55.149	塑料把	Handle	1	
16	200.55.130	定位螺钉	Positioning bolt	l	
17	GB3451-83	整圈 [4	Copper washer 14	1	
18	200.55.135	定位弹簧	Positioning spring		
19	GB5783-86	螺栓 M6×60	Hex, head bolt M6×60] [
20	GB308-86	钢球 9.5	Steel ball 9.5]	
21	200.55.123	拔叉盒	Fork box	í	
22	200.55.125	拔叉盒纸垫	Paper gasket	1	
23	200.55.127	操纵阀	Sliding valve		
24	GB879-86	销 6×22	Slotted spring pin 6×22	1	
25	GB3452.1-82	O形鬪15×2.65	O-ring seal 15×2.65	1	

液压分配器总成 Hydraulic Oil Distributor

序号 Ser.No.	代号 Part No. & Standard Cord		Name & specifications	数量 Quantity	备注 Remarks
26	GB3452.1-82	○形圏10.6×2.65	O-ring seal 10.6×2.65]	
27	300.55.145	垫块	Pad	1	
28	GB308-84	钢球 9	Steel ball dia.9	1	
29	200.55.137	球座	Ball seat	1	
30	200.55.136	套管	Sleeve		
31	200.55.135	安全阀弹簧	Safty valve Spring	1	
32	200.55.134	调节垫片	Adjusting shims	2~5	
33	200.55.133	螺塞	Plug	1	
	1				
	•				
	1				
	1			1	

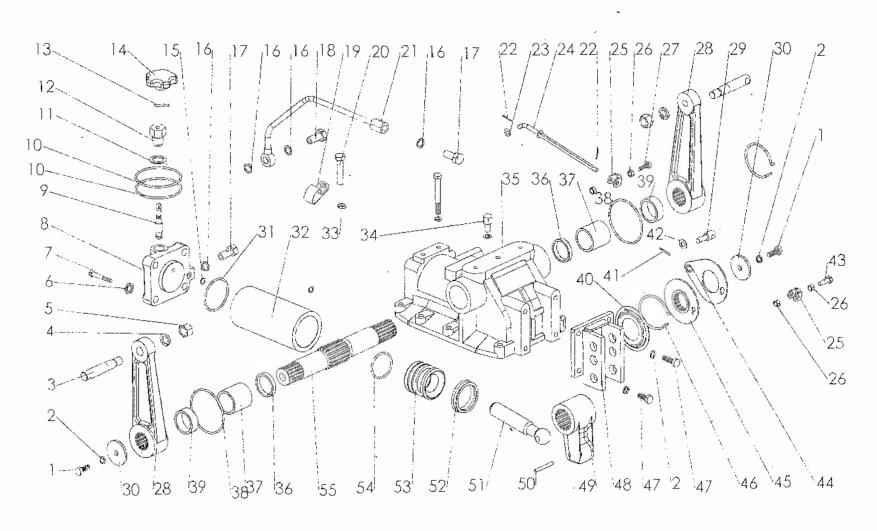
摆式牵引杆总成 Swing Drawbar



摆式牵引杆总成 Swing Drawbar

序号 Ser. No.	代号 Part No. & Standard Cord	名称及规格	Name & Specifications	数量 Quantity	备注 Remarks
ŀ	280.53A.012-1	摆杆式牵引焊合件	Swing drawbar .	. 1	
2	GB93-87	掛圏 16	Spring lock washer 16	6	
. 3	GB5783-86	螺栓 M16×40	Hex. head bolt M16×40	4	
4	300.53.102	牵引 R销	R-pin	2	
5	GB882-86	销轴 B16×75	Spindle B16×75	2	
6	300.53A.103	牵引板	Drawbar plate	1	
7	GB6170-86	螺母 M16	Hex. nut M16	2	
8	GB5782-86	螺栓 M16×65	Hex. head bolt M16×65	2	
9	300.53.011	的轴焊合件	Spindle	1	
10	200.56.023	锁销总成	Lock pin	1	
il	300.53.104-1	牵引卡	Drawbar clamping plate]	
	ļ				
	·				
			,		
	ļ.				

提升器总成 (Hydraulic Power Lift)。



提升器总成 Hydraulic Power Lift

序号 Ser. No.		名称及规格	Name & Specifications	数量 Quantity	各注 Remarks
1	GB5783-86	螺栓 M10×25′	Hex. head bolt M10×25	2	127 17.
2	GB93-87	垫圈 10	Spring washer 10	6	
3	200.55.105	提升臂销	Lift arm pin	2	
4	GB93-87	整圈 16	Spring lock washer 16	2	
5	GB6170-86	螺母 M16	Hex. nut M16	2	
6	GB93-87	垫閥 14	Spring lock washer 14	4	
7	GB5782-86	螺栓 M14×45	Hex. head bolt M14×45	4	
8	200.55.114-1	油缸盖	Oil cylinder cover	1	
9	200.55.118-1	液压锁紧阀 、	Hydraulic lock valve	. 1	
10	GB3452.1-82	O形密封閥 6.3×1.8	O-ring seal 6.3×1.8	2	
11	JB1002-77	垫圈 22	Washer 22	1	
12	200.55.112-1	阀杆螺母	Valve stem nut	1	
13	GB879-86	销 5×24	Pin 5×24	1	
14	300.55.020	手轮胶合件	Hand wheel assy	1	
15	GB3452.1-82	O形密封圈 10.6×1.8	O-ring seal 10.6×1.8	2	·
16	GB3541-83	垫圈 14	Washer 14	4	
17	JB1000-77	螺塞 MI4×1.5	Plug M14×1.5	2	
18	200.55.124	铰接螺栓 M14×1.5	Hex. head bolt M14×1.5	1	
19	200.55.165	夹紧板	Clamping plate	l l	
20	GB5782-86	螺栓 M12×50	Hex. head bolt M12×50	1	•
21	200.55.022	輸出油管焊合件	Out-let pipe •	1	
22	GB91-86	销 2×16	Split pin 2×16	2	
23	GB97.1-85	垫圈 8-140HV	Plain washer 8-140HV	1	
24	200.55,013	联动杆焊合件	Linkage rod	1	
25	200.55.119-1	挡块	Limit block	2	
26	GB6170-86	螺母 M8	Hex. nut M8	- 3	,

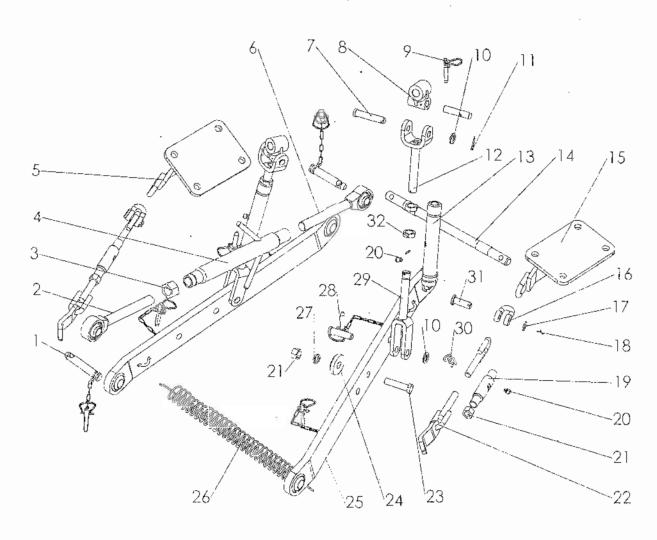
提升器总成 Hydraulic Power Lift

12s Et o au	/ISEL D - NE D G - 1 1 G - 1		aunc Power Litt	41.1.1.0	44.12
序号 Ser. No.	代号 Part No. & Standard Cord	名称及规格	Name & Specifications		备注 Remarks
27	GB5783-86	螺栓 M8×25	Hex. head bolt M8×25	2	
28	200.55.106	外提升臂	Lift arm	2	
29	200.55.120	联铸销	Linkage pin	1	
30	200.55.107	压板	Clamping plate	2	
31	GB3452.1-82	O形密封圈 87.5×3.55	O-ring seal 87.5×3.55	1	
32	200.55,115-1	油缸 、	Oil cylinder	1	
33	GB93-87	垫階 12	Spring washer 12	ì	
34	200.55.111-2	通气螺栓	Vent bolt	1	
35	200.55.101-2	提升器壳体	Lift case	1	
36	200.55.102	隔套	Spacer sleeve	2	
37	200.55.103-1	衬套	Bush	2	
38	GB3542.1-82	O形密封圈 38.7×5.3	O-ring scal 38.7×5.3	2	
39	200.55.104	挡圈	Retainer ring	2	
40	200.55.122	挡盘	Retainer plate	! !	
41	GB91-86	销 3.2×20	Split pin 3.2×20	1	
42	GB97.1-85	垫圈 10-140HV	Plain washer 10-140HV	l	
43	GB5783-86	螺栓 M8×25	Hex. head bolt M8×25	1	
44	200.55.014	拨盘焊合件	Driven plate	1	
45	200.55.016	传动盘焊合件	Drive plate weldment	J	
46	200.55.121	扣簽	Torsion spring	l l	
47	GB5783-86	螺栓 M10×30	Hex. head bolt M10×30	-4.	
48	280.55.017	挂接板焊合件	Hitching plate	l	
49	200.55.108-1	内提升臂	Inner lift arm	1	
50	GB879-86	销 6×50	Slotted spring pin 6×50	1	
51	200.55.109	活塞顶杆	Piston push rod	l l	

提升器总成 Hydraulic Power Lift

	发行奋心风 Hydraine Power Lift					
序号 Ser. No.	代号 Part No. & Standard Cord	名称及规格	Name & Specifications	数量 Quantity	备注 Remarks	
52	200.55.117-1	YX形密封閩 D75	YX-seal D75	l		
53	200.55.116-1	活塞	Piston	1		
54	GB3452.1-82	O形密封閥69×3.55	O-ring seal 69×3.55	1		
55	200.55.110	提升轴	Lift shaft	1 1		
				İ		
			·			
			•	İ		

悬挂装置总成 Suspension Mechanism



悬挂装置总成 Suspension Mechanism *

序号 Ser.No.	代号 Part No. & Standard Cord	名称及规格	Name & Specifications	数量 Quantity	备注 Remarks
l	200.56,016	上拉杆连接销总成	Coupling pin of upper link	2.	
2	300.56.020-1	上拉杆后调节杆总成。	Upper link rear adjusting rod	1 .	
3	GB6170-86	六角螺母 M24	Hex , nut M24	1	
4	300.56.019	调节螺管焊合件	Turn buckle of upper link	1	
5	300.56.029-1/029A	左前限位链焊合件	Left-front check chain	1	
6	300.56.018-1	上拉杆前调节杆总成	Upper link front adjusting rod	1	029A used for load
7	GB882 -86	销16×80	Clevis pin with head B16×80	2	
8	300.56.113	提升杆十字接头	Cross joint of lift rod	2	
9	200.56.011	锁销组合件	Kock pin	2	
10	GB97.1-85	平垫圈 16-140HV	Plain washer 16-140HV	2	
11	GB91-86	开口销 3.2×26	Split pin 3.2×26	2	
12	300.56.022-1	提升杆上吊耳焊合件。	Lift rod upper clevis	2	
13	360.56.034	提升螺管焊合件	Lift rod screw pipe	2	
14	200.56.103	下拉杆连接轴	Lower link shaft	1	
15	300.56:026-1/026A	右前限位链焊合件	Right-front check chain	1	026A used for load
16	300.56.032-1	前限位链焊合件	Front check chain	2	
17	GB97.1-85	平垫圈 12-140HV	Plain washer 12-140HV	2	
18	GB91-86	开口销	Split pin 4×20	2	
19	300.56.155-1	调节套	Adjusting sleeve	2	
20	GB1152-89	油杯 M10×1	Grease nipple M10x1	4	
21	GB6170 -86	六角螺母 M16	Hex.nut M16	4	
22	300.56.027-2	后限位链焊合件	Rear check chain	2	
23	GB5782-86	六角头螺栓 M16×65	Hex. head bolt M16×65	2	
24	300.56.157	圆板	Round plate	2	
25	300.56.030	下拉杆焊合件	Lower link weldment	2	
26	300.56.102	弹簧	Spring		

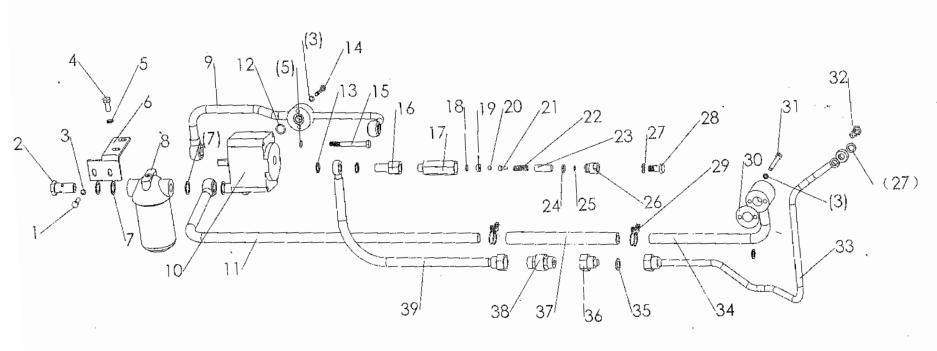
悬挂装置总成 Suspension Mechanism

续表:

序号 Ser.No.	代号 Part No. & Standard Cord	名称及规格	Name & Specifications	数量 Quantity	备注 Remarks
27	GB93-87	科圈 16	Spring lock washer 16	2	
28	GB882-86	竹轴 16×55	Clevis pin with head B16×45	2	
29	300.56.024-1	是升杆下吊耳焊合件	Lower clevis of lift rod	2	
30	200.56.101-1	R餠	R-pin	2	
31	GB882-86	竹轴 B12×45	Clevis pin with head B12×45	2	
32	GB6173-86	螺母 M20×2	Hex.nut M20x2	2	
	Į.				
		!			

油泵、滤油器、油管总成

Oil Pump, Filter, Pipe and Fittings



油泵 滤油器及油管总成 Oil Pump, Filter, Pipe and Fittings

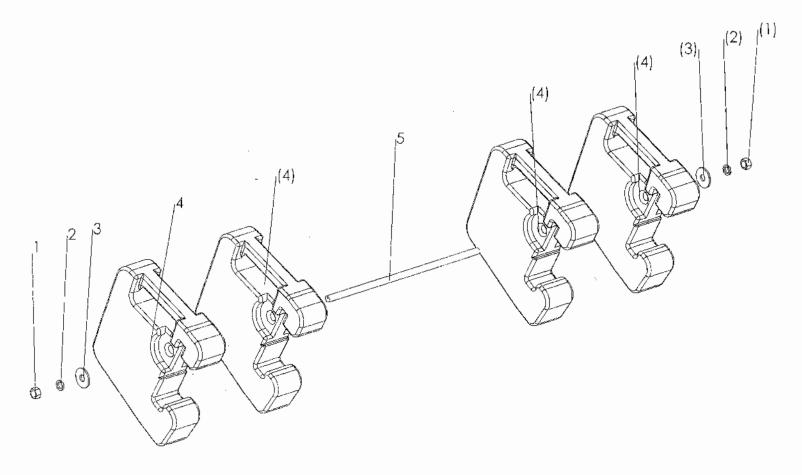
序号 Ser. No.		新文 畑 目 芯 / X O II Fump. 名称及规格	Name & Specifications	.y 数量 Quantity	备注: Remarks
1	GB5783-86	螺栓 M8×25	Hex. head bolt M8×25	2	
2	GB3541-83	铰接螺栓M22×1.5	Hollow bolt M22×1.5	2	
3	GB93-87		Spring lock washer 8	6	
4	GB5783-86	螺栓 M10×20	Hex. head bolt M10×20	2	
5	GB93-87	垫圈 10	Spring lock washer 10	6	
6	254G2.58.102	滤清器支架	Filter bracket	l I	
7	GB3541-83	垫圈 22	Copper washer 22	4	
8	YX0811T-0000	液压油滤清器总成	Hydraulic pressur filter	1	
9	254G2.58.011-1	油泵吸油管焊合件	Inlet pipe assy of gear pump		
10	CBN-E314L	齿轮泵	Gear pump (Left-handed)	l	
11	254G2.58.019-1 .	滤清器进油管焊合件(二)	Filter inlet pipe assy (2)	1	
12	GB3452.1-92	〇型 圏 18×2.65	O-ring seal 18×2.65	1	
13	GB3541-83	垫圈 18	Copper washer 18	2	
] 4	GB5783-86	螺栓 M8×45	Hex. head bolt M8×45	2	
15	GB5782-86	螺栓 M10×115	Hex. head bolt M10×115	2	
16	254G2.58.101	安全阀接头	Safty valve connector	1	
17	254G2.58.109	阀体	Safty valve-body	1	
18	GB3452.1-92	〇型圏 10.6×2.65	O-ring seal 10.6×2.65	1	
19	200.55.138	換块	Pad	l l	
20	GB308-84	钢球 9	Steel ball dia.9	1	
21	200.55.137	球座	Ball seat]	İ
22	200.55.135	安全阀弹簧	Safty valve Spring	1	
23	200.55.136	套管	Sleeve	1	
24	GB3452.1-92	O型欄 16×2.65	O-ring seal 10.6×2.65	l	

油泵 滤油器及油管总成 Oil Pump, Filter, Pipe and Fittings

续表

序号 Ser. No.	代号 Part No. & Standard Cord	名称及规格	Name & Specifications	数量 Quantity	备注 Remarks
25	200.55.134	调整垫片	Adjusting shims	2~5	
26	254G2.58.110	安全阀螺塞	Safty valve plug	1	
27	GB3541-83	整圈 14	Copper washer 14	4	
28	GB3451-83	铰接螺栓 M14×1.5	Hollow bolt M14×1.5	1 1	
29	200.58A.012	管接头夹组合件	Hose clip	2	
30	304.58A.101	纸垫	Paper gasket	1	
31	GB5782-86	螺栓 M8×65	Hex. head bolt M8×65	2	
32	200.55.124	空心螺栓M14×1.5	Hollow bolt M14×1.5	1	
33	254G2.58.020	分配器进油管焊合件	Distributor inlet pipe assy	l l	
34	254G2.58.017	滤清器进油管焊合件(一)	Filter inlet pipe assy (one)	1	
35	300.58.121	尼龙垫圈	Nylon washer	ŧ	
36	300.58.120-1	固定接头	Fixed joint	1	
37	HG4-761-74	输油胶管 16×27×270	Hose 16×27×270	1 .	
38	10Q/JBMH4-1991	快换接头	Quick connector	1	
39	300.58.017-1	连接软管总成	Hose assy	1	
			,		
		ļ <u>.</u>			

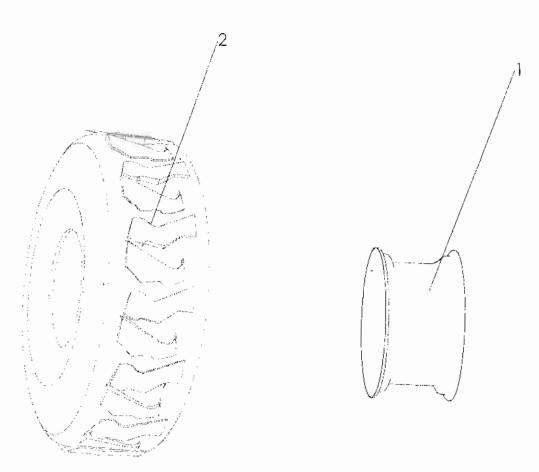
前配重总成 Frant Balance weight



前配重总成 Front Balance Weight

PAGE O N		CONTRACTOR IN		No. 1st o	£1.55.	
序号 Ser. No.		名称及规格	Name & Specifications	数量 Quantity	音狂	Remarks
l	GB6170-86	螺母M12	Hex. nut M12	2		
2	GB93-87	垫圈12	Spring lock washer 12	2		
3	GB97.1-85	垫圈12	piain washer 12	2		
4	250.73.101-1	配重	Balance weight block	4		
5	250.73.104	夹紧螺栓	Double end stud, clamping type	1		
•						
			•			
,						
				<u> </u>		

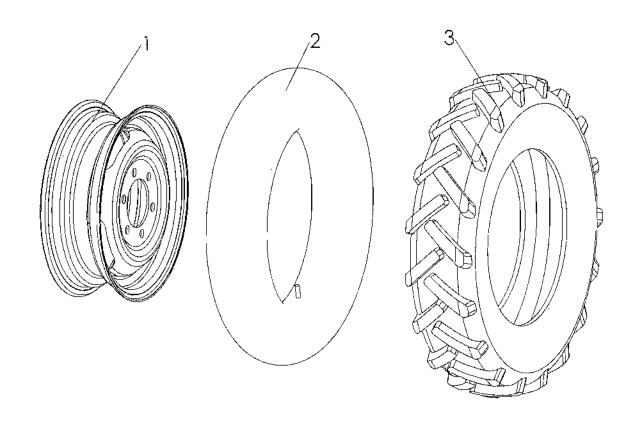
前轮总成(正业胎)Front Wheel (Industrial tyre)



前轮总成(II业胎) Front Wheel (Industrial Tyre)

		<u>- 開轮芯放(J业脂)</u>	Front Wheel (Industrial	lyre)	
序号 Ser. No	代号 Part No.&Standard Cord	名称及规格	Name &specifications	数量 Quantity	备注 Remarks
t	254G2.32.011	轮網总成((2×7.0JA.A)	Front wheel rim	. 1×2	,
2		工业胎前轮(23×8.5-12)	Industrial Tyre of front Wheel	· 1×2	
		·			
					i

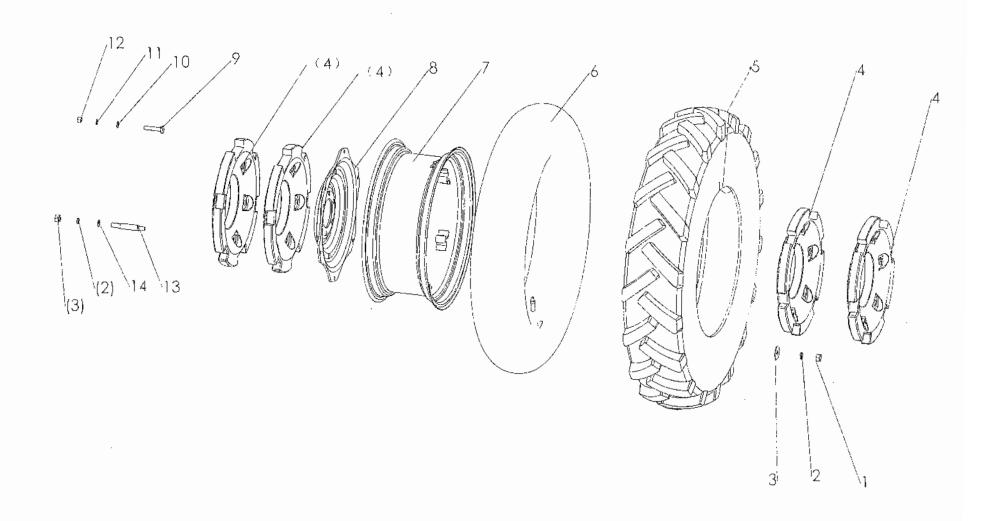
前驱动轮总成 Front Drive Wheel



前驱动轮总成 Front Drive Wheel

	19 45 47 4 1 1 Out Dive Auter					
序号	Ser. No.	代号 Part No. & Standard Cord	名称及規格	Name & Specifications	数量 Quantity	备注 Remarks
	ŧ	284.32.011	轮辋总成 (16×4.50E)	Rim, Front drive wheel	1×2	配6.0-16轮胎 (For Tire 6.0-16)
	2	GB2979-91	驱动轮内胎 6.0-16	Tube 6.0-16	1×2	
	3	GB2979-91	驱动轮外胎 6.0-16	Tire 6.0-16	1×2	
		·				
		<u>.</u>				
			<u> </u>			

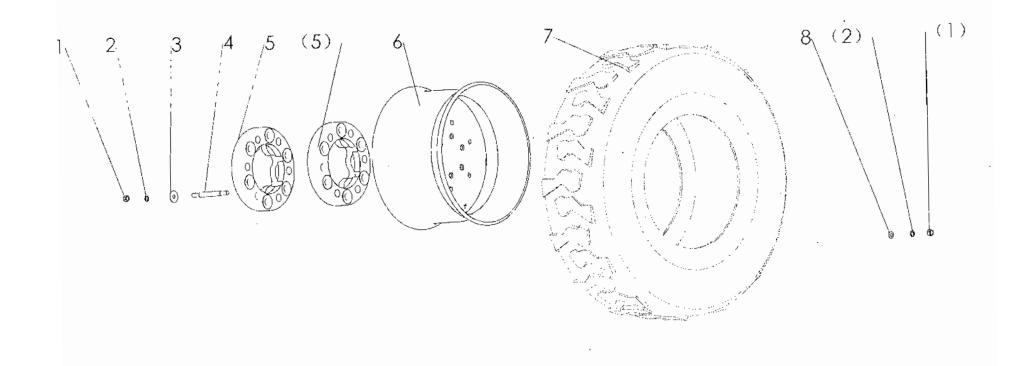
驱动轮总成 Drive Wheel



驱动轮总成 Drive Wheel

序号 Ser. No.	代号 Part No. & Standard Cord	名称及规格	Name & Specifications	数量 Quantity	备注 Remarks
1	GB6170-86	螺母 M16	Hex. nut M16	6×2	川广选购 (Optional while placing order)
2	GB93-87	垫圈 16	Spring lock washer 16	6×2	用户选购 (Optional while placing order)
3	GB96-85	掛图 16	Large plain washer 16	6×2	用广选购 (Optional while placing order)
4	300.34.101-2	后配重	Rear wheel ballast	4×2	用户选购 (Optional while placing order)
5	GB2979-91	驱动轮外胎 9.5-24	Tire 9.5-24	1×2	
6	GB2979-91	驱动轮内胎 9.5-24	Tube 9.5-24	I×2	
7	280.34.011	驱动轮轮網 W8×24	Wheel rimW8×24	1×2	用户选购 (Optional while placing order)
8	300.34.103-1	驱动轮幅板	Wheel disc	.1×2	·
9	200.34.115	轮辋螺栓	Rim bolt	. 6×2	
01	GB97.1-85	提	Plain washer 14	6×2	
11	GB93-87	垫圈 14	Spring lock washer 14	6×2	
12	GB6176-86	螺母 M14×1.5	Fine thread hex, nut M14×1.5	6×2·	
13	300.34.102-1	配重螺栓	Bolt for ballast	6×2	用户选购 (Optional while placing order)
ł 4	GB97.1-85		Plain washer 16	6×2	用户选购 (Optional while placing order)
		,			
	,				
		,			

后轮总成(正业胎)Rear Wheel (Industrial tyre) :



后轮总成(工业胎) Rear Wheel(Industrial Tyre)

序号 Ser. No	化号 Part No & Standard Cord	名称及规格	Name & specifications	数量 Quantity	备注 Remarks
l	GB6170-86	螺母16	Hex.nut M16	6×2	
2	GB93-87	垫圈16	Spring lock washer 16	6×2	
3	GB96-85	春圈16	Large plain washer 16	3×2	
4	254G2.34.102	配重螺栓	Balt for ballast	3×2	· ·
5	254G2.34.101	肩膛垂	Real wheel ballast	2×2	
6	254G2.34.011	轮翻总成(17.5x10.5)	Wheel rim	(×2	
7 -		工业胎后轮(14x17.5NHS)	Industrial tyre for rear wheel	1×2	
8	GB97.1-85	垫圈16	plain washer 16	3×2	